

## **EU TYPE-APPROVAL CERTIFICATE**

~ ·	. •			. 1
Communica	f10n	concern	nno	the
Communica	uon	COHCCII	11115	uic.

- EU type-approval,

CT-10-124 Rev 03

- extension of EU type-approval,
- refusal of EU type-approval,
- withdrawal of EU type-approval,

of an engine type/engine family <sup>(1)</sup> with regard to gaseous and particulate pollutant emission pursuant to Regulation (EU) 2016/1628, as last amended by (Commission Delegated) <sup>(1)</sup> Regulation (EU) 2018/989 <sup>(1)</sup> <sup>(2)</sup> (of the European Parliament and of the Council) <sup>(1)</sup>

#### EU Type Approval No:*e24\*2016/1628\*2018/989SHB1/P\*0359\*00*

Reason for extension/refusal/withdrawal (1): - N/A

#### **SECTION I**

1.1. Nantian Industry & trade Make (trade name(s) of manufacturer): 1.2. Commercial name(s) (if applicable): N/A 1.3. Yongkang Nantian industry and trade Company name and address of manufacturer: Co.,Ltd. NO.21 Jintong Road, Zhiying Phase II Industrial Zone, Zhiying Town, Yongkang City, Jinhua City, Zhejiang Province, China 1.4. Name and address of manufacturer's authorised representative (if any): VALEX S.p.A. Via Lago Maggiore,24-36015 Schio(VI) ITALY 1.5. Name(s) and address(es) of assembly/manufacture plant(s): Same as above 1.3 1.6. Engine type designation/engine family designation/FT (1): Parent engine: NT1E48F Commercial names: N/A Engine within family: NT1E45F-1 Commercial names: N/A Category and sub-category of the engine 1.7. type/engine family (1) (4): Category: NRSh Sub-category: NRSh-v-1b Not Applicable/Cat 1/Cat 2/Cat 3 (1) 1.8. Emissions durability period category: 1.9. Emissions stage: V/ SPE Yes/No (1) Engine for snow throwers (5): 1.10.

> 49.49.1305.01.05 Page 1 of 7



#### **SECTION II**

1. Technical service responsible for carrying out the tests: TÜV SÜD Auto Service GmbH,

Westendstraße 199, D-80686 München,

Germany.

2. Date(s) of test report(s): 27.01.2020

3. Number(s) of test report(s): **20-00039-CX-SHA-00** 

#### **SECTION III**

The undersigned hereby certifies the accuracy of the manufacturer's description in the attached information document of the engine type/engine family <sup>(1)</sup> described above, for which one or more representative samples, selected by the approval authority, have been submitted as prototypes and that the attached test results apply to the engine type/engine family <sup>(1)</sup>.

1. The engine type/engine family (1) meets/does not meet (1) the requirements laid down in Regulation (EU) 2016/1628.

2. The approval is: granted/extended/refused/withdrawn (1)

3. The approval is granted in accordance with Article 35 of Regulation (EU) 2016/1628 and the validity of the approval is thus limited to dd/mm/yyyy (3) N/A

4. Restrictions to validity (3) (6): N/A

5. Exemptions applied (3) (6): N/A

Place: **Dublin.** 

Date: 02<sup>nd</sup> March, 2020.

Name and signature
(or visual representation of an
'advanced electronic signature'
according to Regulation (FLI)No 910/2014, including

according to Regulation (EU)No 910/2014, including data for verification):

#### Attachments:

Information package

Test report(s)

Where applicable, the name(s) and specimen(s) of the signature(s) of the person(s) authorised to sign statement Of conformity and a statement of their position in the company Where applicable, a completed specimen of a statement of conformity

any Brens

## NB:

If this model is used for EU type-approval of an engine as an exemption for new technologies or new concepts, pursuant to Article 35(4) of Regulation (EU) 2016/1628, the heading of the certificate shall read 'PROVISIONAL EU TYPE-APPROVAL CERTIFICATE VALID ONLY ON THE TERRITORY OF ... (7)'.

CT-10-124 Rev 03 49.49.1305.01.05



## <u>Addendum</u>

## PART A — CHARACTERISTICS OF THE ENGINE TYPE/ENGINE FAMILY (1)

2.	Common design parameters of the engine type/engine family (1)	
2.1.	Combustion Cycle:	four stroke cycle/two stroke cycle/rotary other: (describe)
2.2.	Ignition Type:	Compression ignition/spark ignition (1)
2.3.1.	Position of the cylinders in the block:	V/in-line/radial/other(Single) (1)
2.6	Main Cooling medium:	Air/ <del>Water/Oil</del> (1)
2.7.	Method of air aspiration:	naturally aspirated/ <del>pressurecharged/</del> pressure charged with charge cooler (1)
2.8.1.	Fuel Type(s):	Diesel (non-road gas-oil)/Ethanol for dedicated compression ignition engines (ED95)/Petrol (E10)/Ethanol(E85)/ (Natural gas/Biomethane)/Liquid Petroleum Gas (LPG)
2.8.1.1.	Sub Fuel type (Natural gas/Biomethane only):	Universal fuel - high calorific fuel (H-gas) and low calorific fuel(L-gas)/ Restricted fuel — high calorific fuel (H gas)/Restricted fuel — low calorific fuel (L-gas)/Fuel specific (LNG);
2.8.2.	Fuelling arrangement:	Liquid-fuel only/ <del>Gaseous-fuel only/Dual-fuel type 1A/Dual-fuel type 1B/Dual-fuel type 2A/Dual-fuel type 3B (1)</del>
2.8.3.	List of additional fuels compatible with use by the engine declared point 1 of Annex I to Delegated Regulation (EU) 2017/654 (provispecification):	
2.8.4.	Lubricant added to fuel:	Yes/No (1)
2.8.5.	Fuel supply type:	Pump (high pressure) line and injector/in line pump or distributor pump/Unit injector/Common rail/Carburettor/port injector/direct injector/Mixing unit/other(specify)
2.9.	Engine management systems:	mechanical/electronic control strategy (1)

CT-10-124 Rev 03 49.49.1305.01.05 Page 3 of 7



2.10.	Miscellaneous devices:	
2.10.1.	Exhaust gas recirculation (EGR):	Yes/No (1)
2.10.2.	Water injection:	Yes/No (1)
2.10.3.	Air injection:	Yes/No (1)
2.10.4.	Others (specify):	N/A
2.11.	Exhaust after-treatment system:	Yes/ <del>No</del> (1)
2.11.1.	Oxidation catalyst:	Yes/ <del>No</del> (1)
2.11.2.	DeNOx system with selective reduction of NOx (addition of reducing agent):	Yes/No (1)
2.11.3.	Other DeNOx systems:	Yes/No (1)
2.11.4.	Three-way catalyst combining oxidation and NOx reduction:	Yes/No (1)
2.11.5.	Particulate after-treatment system with passive regeneration:	Yes/No (1)
2.11.6.	Particulate after-treatment system with active regeneration:	Yes/No (1)
2.11.7.	Other particulate after-treatment systems:	Yes/No (1)
2.11.8.	Other after-treatment devices (specify):	N/A
2.11.9.	Other devices or features that have a strong influence on emissions (specify):	N/A



3. Essential characteristics of the engine type(s)

Item Number		Parent Engine /	<b>Engine types within the</b>	
		Engine type	family (if applicable)	
3.1.1.	Engine Type Designation:	NT1E48F	NT1E45F-1	
3.1.2.	Engine type designation shown on engine mark: Yes/No (1)	Yes	N/A	
3.1.3.	Location of the manufacturer's statutory marking:	Refer to drawing No. 001	Refer to drawing No. 001	
3.2.1.	Declared rated speed (rpm):	8500	8500	
3.2.1.2.	Declared rated net Power (kW):	2.7	2.7	
3.2.2.	Maximum power speed (rpm):	8500	8500	
3.2.2.2.	Maximum net power (kW):	2.7	2.7	
3.2.3.	Declared maximum torque speed (rpm):	6000	6500	
3.2.3.2.	Declared maximum torque (Nm):	2.9	2.9	
3.6.3.	Number of Cylinders:	1	1	
3.6.4.	Engine total swept volume (cm <sup>3</sup> ):	61.5	55.7	
3.8.5.	Device for recycling crankcase gases: <del>Yes</del> / No (1)	No	No	
3.11.3.12.	Consumable reagent: <del>Yes</del> /No <sup>(1)</sup>	No	No	
3.11.3.12.1.	Type and concentration of reagent needed for catalytic action:	N/A	N/A	
3.11.3.13.	NOx sensor(s): Yes/No (1)	No	No	
3.11.3.14.	Oxygen sensor: <del>Yes</del> /No (1)	No	No	
3.11.4.7.	Fuel borne catalyst (FBC): <del>Yes/</del> No <sup>(1)</sup>	No	No	



Particular conditions to be respected in the installation of the engine on non-road mobile machinery:

Item Number	Item Description	Parent Engine / Engine type	Engine types within the family (if applicable)
3.8.1.1.	Maximum allowable intake depression at	-1.9	-1.9
	100 % engine speed and at 100 % load		
	(kPa) with clean air cleaner:		
3.8.3.2.	Maximum charge air cooler outlet	N/A	N/A
	temperature at 100 % speed and 100 %		
	load (deg. C):		
3.8.3.3.	Maximum allowable pressure drop across	N/A	N/A
	charge cooler at 100 % engine speed and		
	at 100 % load (kPa) (if applicable):		
3.9.3.	Maximum permissible exhaust gas	5.0	5.0
	backpressure at 100 % engine speed and		
	at 100 % load (kPa):		
3.9.3.1	Location of measurement:	Inlet of muffler	Inlet of muffler
3.11.1.2.	Maximum temperature drop from exhaust	N/A	N/A
	system or turbine outlet to first exhaust		
	after-treatment system (deg. C) if		
	stated:		
3.11.1.2.1.	Test conditions for measurement:	N/A	N/A

#### PART B — TEST RESULTS

3.8.	Manufacturer intends to use ECU torque signal	(1)
	for in-service monitoring:	Yes/No (1)

3.8.1.	Dynamometer torque greater than or equal	
	to $0.93 \times ECU$ torque:	<b>Yes/No</b> (1)

3.8.2. ECU torque correction factor in case that dynamometer torque less than  $0.93 \times \text{ECU}$  torque: N/A

## 11.1. Cycle emissions results

Emissions	CO (g/	HC (g/	NOx (g/	HC+NOx	PM (g/	PN	Test
	kWh	kWh)	kWh)	(g/kWh)	kWh)	#/kWh	Cycle (8)
NRSC final result with DF.	417.4	_*	_*	57.3	N/A	N/A	G3
NRTC Final test result with DF	-	-	-	-	-	-	-

<sup>(\*)</sup> Optionally, as an alternative, any combination of values satisfying the equation  $(HC + NOx) \times CO^{0,784} \le 8,57$  as well as the following conditions:  $CO \le 20,6$  g/kWh and  $(HC + NOX) \le 2,7$  g/kWh

11.2	CO <sub>2</sub> result:	1112 g/kWl	h
11.4.	CO2 ICSuit.	1112 5/1/1/1	ı



11.3.

#### EU Type Approval No: <u>e24\*2016/1628\*2018/989SHB1/P\*0359\*00</u>

In service monitoring reference values (9)

	· ·	
11.3.1.	Reference work (kWh):	N/A
11.3.2.	Reference CO <sub>2</sub> mass (g):	N/A

#### Explanatory notes to Annex IV:

(Footnote markers, footnotes and explanatory notes not to be stated on the EU type-approval certificate)

- (1) Strike out the unused options, or only show the used option(s).
- (2) Indicate only the latest amendment in case of an amendment of one or more Articles of Regulation (EU) 2016/1628, according to the amendment applied for the EU type-approval.
- (3) Delete this entry when not applicable.
- (4) Indicate the applicable option for the category and sub-category in accordance with entry 1.7 of the information document set out in Part A of Appendix 3 to Annex I.
- (5) Indicate whether the approval is for a NRS (< 19 kW) engine family consisting exclusively of engine types for snow throwers.
- (6) Applicable only for EU type-approval of an engine type or an engine family as an exemption for new technologies or new concepts, pursuant to Article 35 of Regulation (EU) 2016/1628.
- (7) Indicate the Member State.
- (8) Indicate the test cycle in accordance with the fifth column of the Tables set out in Annex IV to Regulation (EU) 2016/1628.
- (9) Only applicable to engines of sub-categories NRE-v-5 and NRE-v-6 tested on NRTC.

CT-10-124 Rev 03 49.49.1305.01.05 Page 7 of 7



EU Type Approval No: <u>e24\*2016/1628\*2018/989SHB1/P\*0359\*00</u>

## **Index to the Information Package**

	Date of issue:	$02^{nd}$ March, 2020.
	Date of latest amendment:	N/A
	Reason for extension/revision:	N/A
1.	Additional conditions, and advisory notes on legal alternatives.	
2.	Test report(s)	
	- numbers(s):	20-00039-CX-SHA-00
	- date of issue:	27.01.2020
	- date of latest amendment:	N/A
3.	Information document	
	- number(s):	NT1E48F-ext.00
	- date of issue:	06.12.2019
	- date of latest amendment:	N/A
	Documentation:	54 pages



Appendix: Additional conditions, and advisory notes on legal alternatives

#### A: Additional conditions:

- 1. The attached technical report, with any of its attachments, forms part of this Type Approval certificate.
- 2. Each type from series production shall be to the measurements specified in the attached drawings, and shall be manufactured only from the materials specified in the Approval documents.
- 3. Changes in the type are permitted only with the explicit permission of NSAI. Breaches of this requirement will lead to a withdrawal of the Type Approval, and in addition may be subject to criminal prosecution.
- 4. At regular intervals, any tests or associated checks prescribed by the applicable legislation to verify continued conformity with the approved type shall be carried out. The manufacturer shall demonstrate compliance with this by submitting to NSAI evidence of adequate arrangements and documented control plans for each type approved.
- 5. Any set of samples or test pieces showing evidence of non-conformity shall give rise to further sampling and testing and all steps shall be taken to restore conformity of production.
- 6. This Type Approval will expire when it is surrendered by the holder, or withdrawn by NSAI, or when the approved type no longer conforms to legal requirements. The recall of the Type Approval can be issued by NSAI when the conditions required for the issuing or continuation of the Type Approval are no longer current, or when the Approval holder is in breach of the duties attached to the Type Approval, or when it is established that the approved type no longer meets the requirements of traffic safety.
- 7. Changes in the company name, address or manufacturing site, as well as in any of the sales or other agents specified in the issuing of the approval must immediately be notified to NSAI.
- 8. The duties imposed by the issuing of this certificate are not transferable. The legal protection of third parties is not affected by this certificate.
- 9. When the manufacture or sale of the system, component or separate technical unit has not been started within one year of the date of issue of this certificate, then NSAI is to be informed. This requirement also applies when the manufacture or sale has been halted for more than one year, or when it ought to have been halted for more than one year. The initial commencement of manufacture or sale, or the resumption of manufacture or sale, shall then be notified to NSAI within one month of commencement or resumption.

#### B: Legal Options:

Any objection to the requirements set out in this certificate shall be made within one month of the date of issue. The objection shall be made, in writing, to NSAI in Dublin.

CT-10-124 Rev 02 49.49.1305.01.05 Page 2 of 2

Manufacturer: Yongkang Nantian Industry and Trade Co., Ltd.

Type: NT1E48F



## TECHNICAL REPORT

No.: 20-00039-CX-SHA-00

Test in accordance with the regulation of the European Parliament and the Council on requirements

relating to gaseous and particulate pollutant emission limits and type-approval for internal combustion engines for non-road mobile machinery

**Regulation (EU) 2016/1628** dated **14.09.2016** 

Including all amendments of Commission Delegated/Implementing up to

 Regulation (EU) 2018/987
 dated
 27.04.2018

 Regulation (EU) 2018/988
 dated
 27.04.2018

 Regulation (EU) 2018/989
 dated
 18.05.2018

	Approv	al status
•	Granting of a type approval	:
	Extension/correction to type approval no.	:

TÜV SÜD Auto Service GmbH, Westendstraße 199, D-80686 München

Manufacturer: Yongkang Nantian Industry and Trade Co., Ltd.

Type: NT1E48F



1.	General info	rmation
1.	Octional IIII	,, i i i a ci O i i

1.1. Make (trade name(s) of manufacturer) : Nantian Industry & trade

1.2. Commercial name(s) (if applicable) : N/A

1.3. Company name and address of : Yongkang Nantian Industry and Trade

manufacturer Co., Ltd.

NO.21 Jintong Road, Zhiying Phase II Industrial Zone, Zhiying Town, Yongkang

City, Jinhua City, Zhejiang Province,

China

1.4. Name and address of manufacturer's : VALEX S.p.A

authorised representative (if any)

Via Lago Maggiore, 24-36015 Schio(VI)

**ITALY** 

1.5. Name(s) and address(es) of : Same as above 1.3.

assembly/manufacture plant(s)

1.6. Name of technical service : TÜV SÜD Auto Service GmbH

1.7. Address of technical service : Westendstraße 199

D-80686 München

1.8. Location of test : Nanjing Depurate Catalyst Co., Ltd.

1.9. Date of test : 24.12.2019 - 06.01.2020

1.10. Test report number : 20-00039-CX-SHA-00

1.11. Information document reference number : NT1E48F-ext.00

(if available)

1.12. Test report type : Primary test<del>/additional test/supplementary</del>

test

1.12.1. Description of the purpose of the test : New approval test

#### 2. General engine information (test engine)

2.1. Engine type designation/engine family : Parent engine: NT1E48F

designation/FT Commercial names: N/A

Engine within family: NT1E45F-1

Commercial names: N/A

2.2. Engine identification number : 19100028

Manufacturer: Yongkang Nantian Industry and Trade Co., Ltd.

Type: NT1E48F

Auto Service

2.3. Engine Category and subcategory : Category: NRSh

Sub-category: NRSh-v-1b

2.4. Worst Case Rationale : Test carried out on parent engine.

#### 3. Documentation and information Check list (primary test only)

3.1. Engine mapping documentation reference : G3 cycle, tested at rated speed,

manufacturer's declared rated power, rated speed checked before carrying out emission test, and the check results meet the relevant requirements in paragraph 5,

annex VI, 2017/654/EU.

3.2. Deterioration factor determination : See Annex 1

documentation reference

3.3. Infrequent regeneration factors : N/A

determination documentation reference, where applicable

3.4. NO<sub>x</sub> control diagnostic demonstration :

documentation reference, where

applicable

3.5. Particulate control diagnostic : N/A

demonstration documentation reference,

where applicable

3.6. For engine types and engine families that : N/A

use an Electronic Control Unit (ECU) as part of the emission control system antitampering declaration documentation

reference

3.7. For engine types and engine families that

use mechanical devices as part of the emission control system anti-tampering and adjustable parameters declaration and demonstration documentation

reference

3.8. Manufacturer intends to use Electronic

Control Unit (ECU) torque signal for in-

Tamper-proof carburetor, the carburetor can't be adjusted by common tools, also it can't be broken with hands.

<del>Yes/</del>No

N/A

Manufacturer: Yongkang Nantian Industry and Trade Co., Ltd.

Type: NT1E48F

Auto Service

service monitoring

3.8.1. Dynamometer torque greater than or : Yes/No

equal to 0.93 × Electronic Control Unit

(ECU) torque

3.8.2. Electronic Control Unit (ECU) torque : N/A

correction factor in case that

dynamometer torque less than 0.93x Electronic Control Unit (ECU) torque

4. Reference fuel(s) used for test (complete relevant subparagraph(s))

4.1. Liquid fuel for spark-ignition engines

4.1.1. Make : Anhui Super Beauty Chemical Science

Co., Ltd.

4.1.2. Type : E10

4.1.3. Octane number RON : 96.2

4.1.4. Octane number MON : 85.6

4.1.5. Ethanol content (%) : 9.7

4.1.6. Density at 15 Deg.C (kg/m<sup>3</sup>) : 753.1

4.2. Liquid fuel for compression-ignition

engines

4.2.1. Make : N/A

4.2.2. Type : N/A

4.2.3. Cetane number : N/A

4.2.4. Fame content (%) : N/A

4.2.5. Density at 15 Deg.C ( $kg/m^3$ ) : N/A

4.3. Gaseous fuel – LPG

4.3.1. Make : N/A

4.3.2. Type : N/A

4.3.3. Reference fuel type : Fuel A/Fuel B

4.3.4. Octane number MON : N/A

4.4. Gaseous fuel- Methane/biomethane

Manufacturer: Yongkang Nantian Industry and Trade Co., Ltd.

Type: NT1E48F

Auto Son ion

Auto Service

4.4.1. Reference fuel type:  $G_R/G_{23}/G_{25}/G_{20}$  : N/A

4.4.2. Source of reference gas : specific reference fuel/pipeline gas with

admixture

4.4.3. For specific reference fuel

4.4.3.1. Make : N/A

4.4.3.2. Type : N/A

4.4.4. For pipeline gas with admixture

4.4.4.1. Admixture(s): : Carbon dioxide/Ethane/Methane/

Nitrogen/Propane

4.4.4.2. The value of S $\lambda$  for the resulting fuel : N/A

blend:

4.4.4.3. The Methane Number (MN) of the : N/A

resulting fuel blend

4.5. Dual fuel engine (in addition to relevant

sections above)

4.5.1. Gas energy ratio on test cycle : N/A

5. Lubricant

5.1. Make(s) : Mobil

5.2. Type(s) : 2T FD

5.3. SAE viscosity : 5W/40

5.4. Lubricant and fuel are mixed : yes/no

5.4.1. Percentage of oil in mixture : 1/40

6. Engine Speed

6.1. 100% speed (rpm) : 8500

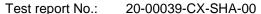
6.1.1. 100% speed determined by : Declared rated speed/Declared

MTS/Measured MTS

6.1.2. Adjusted MTS if applicable (rpm) : N/A

6.2. Intermediate speed (rpm) : N/A

6.2.1. Intermediate speed determined by : Declared intermediate speed/Measured





Type: NT1E48F



intermediate speed/60% of 100% speed/75% of 100% speed /85% of 100% speed

6.3. Idle speed (rpm) : 3200

## 7. Engine Power

- 7.1. Engine driven equipment (if applicable)
- 7.1.1. Power absorbed at indicated engine speeds by necessary auxiliaries for engine operation that cannot be fitted for the test (as specified by the manufacturer) to be shown in Table 1:

Table 1

Auxiliary type		Power absorbed at indicated speed (kW) (complete relevant columns)											
and identifying	ا ا ا	Inter- Ma						Inter- Max				Max.	4000/
details	<del>Idle</del>	<del>63%</del>	80%	80% 91%		power	<del>100%</del>						
-	-	-	-	-	-	-	-						
-	1	-	-	-	-	•	-						
Total (Pf,i) (kW):	-	-	-	-	-	-	_						

7.1.2. Power absorbed at indicated engine speeds by auxiliaries linked with operation of the machine that cannot be removed for the test (as specified by the manufacturer) to be shown in Table 2:

Table 2

Auvilian, type		Power absorbed at indicated speed (kW)								
Auxiliary type and identifying	(complete relevant columns)									
details	ldle	<del>63%</del>	<del>80%</del>	01%	Inter-	Max.	<del>100%</del>			
<del>uctalis</del>	<del>iuic</del>	00 70	80% 91%		mediate	power	10070			
-	-	-	-	-	-	-	-			
-	-	-	-	-	-	-	-			
Total (P <sub>r,i</sub> ) (kW):	-	-	-	_	-	_	-			

7.2. Engine net power to be stated in Table 3



Manufacturer: Yongkang Nantian Industry and Trade Co., Ltd.

Type: NT1E48F



#### Table 3

Condition	Power setting at indicated engine speed (kW) (complete relevant columns)					
Condition	Intermediate	Max. power	100%			
Maximum power measured at specified test speed (P <sub>m,i</sub> ) (kW)	N/A	N/A	2.7			
Total auxiliary power from table 1 (P <sub>f,i</sub> )	N/A	N/A	N/A			
Total auxiliary power from table 2 (P <sub>r,i</sub> )	N/A	N/A	N/A			
Net engine power (kW) $Pi = P_{m,i} - P_{f,i} + P_{r,i}$	N/A	N/A	2.7			

#### 8. Conditions at test

8.1.  $f_a$  within range 0.93 to 1.07 : Yes/No

8.1.1. If  $f_a$  is not within specified range state : N/A

altitude of test facility and dry atmospheric

pressure

8.2. Applicable intake air temperature range: : Yes

20 to 30<del>/0 to -5(snow throwers only)/-5 to -</del>

15(snowmobiles only)/20 to 35(NRE

greater than 560 kW only)

## 9. Information concerning the conduct of the NRSC test:

9.1 Cycle (mark cycle used with X)

#### Table 4

Cycle	C1	C2	D2	E2	E3	F	G1	G2	G3	Н
Discrete mode	-	-	-	-	-	-	-	-	Х	-
RMC	-	-	-	-	-	-	-	-	N/A	-

The length of each mode : 3 minutes

Sampling time for each mode : 2 minutes

9.2. Dynamometer setting (kW)

Manufacturer: Yongkang Nantian Industry and Trade Co., Ltd.

Type: NT1E48F



#### Table 5

% Load at point or % of rated power (as	Dynam	Dynamometer setting (kW) at indicated engine speed after adjustment for auxiliary power (complete relevant columns)						
applicable)	Idle	63%	80%	91%	Inter- mediate	100%		
0%	0	-	-	-	-	N/A		
5%	-	-	-	-	-	N/A		
10%	-	-	-	-	-	N/A		
25%	-	-	-	-	-	N/A		
50%	-	-	-	-	-	N/A		
75%	-	-	-	-	-	N/A		
100%	-	-	-	-	-	2.7		

- 9.3. NRSC Emission results
- 9.3.1. Deterioration Factor (DF): calculated/assigned
- 9.3.2. Specify the DF values and the cycle weighted emission results in the following table

Note: In the event that a discrete mode NRSC is run where the  $K_{ru}$  or  $K_{rd}$  factors have been established for individual modes then a table showing each mode and the applied  $K_{ru}$  or  $K_{rd}$  should replace the shown table

Table 6

DF	СО	НС	NO <sub>x</sub>	HC+NO <sub>x</sub>	PM	PN
mult <del>/add</del>	1.09	_*	_*	1.09	N/A	N/A
Emissions	CO (g/kWh)	HC (g/kWh)	NO <sub>x</sub> (g/kWh)	HC+NO <sub>x</sub> (g/kWh)	PM (g/kWh)	PN #/kWh
Test result with/without regeneration	381.91	49.44	3.00	52.44	N/A	N/A
k <sub>ru</sub> /k <sub>rd</sub> mult <del>/add</del>	N/A	N/A	N/A	N/A	N/A	N/A
test result with IRAFs	N/A	N/A	N/A	N/A	N/A	N/A



Manufacturer: Yongkang Nantian Industry and Trade Co., Ltd.

Type: NT1E48F



Final test	417.4	-*	-*	57.3	N/A	N/A
result with DF						

<sup>\*</sup> Separate DF for HC and NOx are not required for engine categories and sub-categories NRSh and NRS, except for NRS-v-2band NRS-v-3.

9.3.3. Cycle weighted  $CO_2$  (g/kWh) : 1112

9.3.4. Cycle weighted NH<sub>3</sub> (ppm) : N/A

#### 9.4. Additional control area test points (if applicable)

#### Table 7

Emissions at test point	Engine Speed	<del>Load</del> <del>(%)</del>	<del>CO</del> <del>(g/kWh)</del>	H <del>C</del> (g/kWh)	NO <sub>*</sub> (g/kWh)	HC+NO <sub>*</sub> (g/kWh)	<del>PM</del> <del>(g/kWh)</del>	PN n/kWh
Test result 1	•	-	1	•	•	•	•	•
Test result 2	•	-	•	-	•	-	•	-
Test result 3	-	-	-	-	-	-	-	-

9.5. Sampling systems used for the NRSC test

9.5.1. Gaseous emissions : Sample system: HORIBA-CVS7100

Analyse system: MEXA-7200D

Dynamometer: HACD-3

9.5.2. PM : N/A

9.5.2.1. Method : single/multiple filter

9.5.3. Particle number : N/A

## 10. Information concerning the conduct of the NRTC test (if applicable)

#### 10.1. Cycle (mark cycle with X)

#### Table 8

NRTC	-
LSI-NRTC	-

10.2. NRTC deterioration factors

10.2.1. Deterioration Factor (DF) : calculated/fixed



Type: NT1E48F



10.2.2. DF values and the emissions results to be stated in Table 9 or in Table 10, as applicable (NRTC or LSI-NRTC):

#### 10.3. NRTC emission results

## **Table 9: Table for NRTC**

DF	CO	HC	<del>NO</del> <sub>×</sub>	HC+NO <sub>*</sub>	PM	PN
mult/add	-	-	-	-	-	-
Emissions	<del>CO</del> <del>(g/kWh)</del>	HC (g/kWh)	NO <sub>*</sub> (g/kWh)	HC+NO <sub>*</sub> (g/kWh)	PM (g/kWh)	<del>PN</del> #/kWh
Cold start	-	•	•	•	•	-
Hot start test result with/without regeneration	-	•	•	•	-	•
Weighted test result	-	-	-	-	-	-
k <sub>ru</sub> /k <sub>rd</sub> mult/add	-	-	-	-	-	-
Weighted test result with IRAFs	-	-	-	-	-	-
Final test result with DF	-	-	-	-	-	-

10.3.1 Hot cycle CO<sub>2</sub> (g/kWh) :

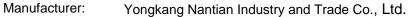
10.3.2. Cycle weighted NH<sub>3</sub> (ppm) :

10.3.3. Cycle work for hot start test (kWh) :

10.3.4. Cycle CO<sub>2</sub> for hot start test (g) :

10.4. LSI-NRTC emission results





Type: NT1E48F



#### Table 10: Table for NRTC-LSI

DE	CO	HC	NO <sub>*</sub>	HC+NO <sub>*</sub>	PM	PN
mult/add	-	-	-	-	ı	-
Emissions	<del>CO</del> <del>(g/kWh)</del>	HC (g/kWh)	NO <sub>*</sub> (g/kWh)	HC+NO <sub>*</sub> (g/kWh)	<del>PM</del> <del>(g/kWh)</del>	<del>PN</del> #/kWh
test result with/without regeneration	-	-	-	-	1	-
k <sub>ru</sub> /k <sub>rd</sub> mult/add	-	-	-	-	•	-
Weighted test result with IRAFs	-	-	-	-	-	-
Final test result with DF	-	-	-	-	-	-

10.4.1. Cycle CO<sub>2</sub> (g/kWh) :

10.4.2. Cycle NH<sub>3</sub> (ppm) ÷

10.4.3. Cycle work (kWh) :

10.4.4. Cycle CO<sub>2</sub> (g) :

10.5. Sampling system used for the NRTC test :

10.5.1. Gaseous emissions :

<del>10.5.2.</del> <del>PM</del> ÷

10.5.3. Particle number :

## 11. Final emission result

## 11.1 Cycle emissions results

Manufacturer: Yongkang Nantian Industry and Trade Co., Ltd.

Type: NT1E48F



#### Table 11

Emissions	CO (g/kWh)	HC (g/kWh)	NO <sub>x</sub> (g/kWh)	HC+NO <sub>x</sub> (g/kWh)	PM (g/kWh)	PN #/kWh	Test Cycle <sup>(1)</sup>
NRSC final result with DF <sup>(2)</sup> .	417.4	-*	_*	57.3	N/A	N/A	G3
NRTC Final test result with DF <sup>(3)</sup>	-	-	-	-	-	-	

<sup>\*</sup> Separate DF for HC and NOx are not required for engine categories and sub-categories NRSh and NRS, except for NRS-v-2band NRS-v-3.

11.2 CO<sub>2</sub> result (g/kWh) <sup>(4)</sup> : 1112

11.3. In service monitoring reference values (5) : N/A

11.3.1. Reference work (kWh) (6) : N/A

11.3.2. Reference CO2 mass (g) (7) : N/A

#### **Emission limits**

	СО	HC	NOx	HC+NOx	PM	PN
NRSh-v-1a	805	-	-	50	-	-
NRSh-v-1b	603	-	-	72	-	-
NRS-vr-1a	610	-	-	10	-	-
NRS-vr-1b	610	-	-	8	-	-
NRS-vi-1a	610	-	-	10	-	-
NRS-vi-1b	610	-	-	8	-	-
NRS-v-2a	610	-	-	8	-	-
NRS-v-2b	4,40(*)	-	-	2,70(*)	-	-
NRS-v-3	4,40(*)	-	-	2,70(*)	-	-

<sup>(\*)</sup> Optionally, as an alternative, any combination of values satisfying the equation (HC + NO<sub>x</sub>) ×  $CO^{0.784} \le 8,57$  as well as the following conditions:  $CO \le 20,6$  g/kWh and (HC + NOX)  $\le 2,7$  g/kWh

Manufacturer: Yongkang Nantian Industry and Trade Co., Ltd.

Type: NT1E48F




#### 12. Statement of conformity

The mentioned information folder and the type described therein are in accordance with the test basis mentioned above. The worst-case was selected in accordance with document "Requirements for Test Reports (AS-PB-T-02)".

The test report may be reproduced and published in full and by the client only. It can be reproduced partially with the written permission of the test laboratory only.

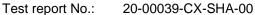
TÜV SÜD Auto Service GmbH is designated as Technical Service by:

Approval authority	Country	Registration number
Kraftfahrt-Bundesamt (KBA)	Germany	KBA-P 00100-10
Vehicle Certification Agency (VCA)	United Kingdom	VCA-TS-006
Approval Authority of the Netherlands (RDW)	The Netherlands	RDWT-082-xx
National Standards Authority of Ireland (NSAI)	Ireland	Technical Service Number: 49
Société Nationale de Certification et d'Homologation s.à r.l. (SNCH)	Luxembourg	13/B(g)



München, 27.01.2020

- For NRSC indicate the cycle noted in point 9.1 (Table 4); for transient test indicate cycle noted in point 10.1 (Table 8).
- Copy the "Final test result with DF" results from Table 6.
- (3) (4) Copy "Final test result with DF" results from Table 9 or 10, as applicable.
- For an engine type or engine family that is tested on both the NRSC and a transient cycle, indicate the hot cycle CO2 emissions values from the NRTC noted in point 10.3.4 or the CO2 emissions values from the LSI-NRTC noted in point 10.4.4. For an engine only tested on an NRSC indicate the CO2 emissions values given in that cycle noted in point 9.3.3.
- Only applicable to engines of sub-categories NRE-v-5 and NRE-v-6 tested on NRTC.
- (6)Indicate the cycle work for hot start test value from the NRTC noted in point 10.3.3.
- Indicate the cycle CO2 for hot start test value from the NRTC noted in point 10.3.4.



Manufacturer: Yongkang Nantian Industry and Trade Co., Ltd.

Type: NT1E48F



## **Annex 1 Determination of deterioration factor**

NT1E48F parent engine (engine No: 19100028)

	New stabilized engine	engine after 50 hours' aging cycle	DF
CO	381.91 g/kWh	417.41 g/kWh	1.09
HC	49.44 g/kWh	53.77 g/kWh	_*
NO <sub>x</sub>	3.00 g/kWh	3.48 g/kWh	_*
HC + NOx	52.44 g/kWh	57.25 g/kWh	1.09

<sup>\*</sup> Separate DF for HC and NOx are not required for engine categories and sub-categories NRSh and NRS, except for NRS-v-2band NRS-v-3.

## Aging cycle (started at 27.12.2019)

[only as sample, the complete file is available]

Chair   Chai	Date	Time	Required Time	Engine Speed	Actual Engine Power	Actual Torque	Fuel Flow	Temperatur e of Spark Plug Washer	Barometric Pressure	Ambient Temperatur e	Air Relative Humidity
2019/12/27   2   09:00-10:00   8503   2.82   3.16   1.584   275.9   101.8   22.2   49.4		(h)		(min <sup>-1</sup> )	(kW)	(N.m)	(kg/h)				(%)
2019/12/27   3   10:00-11:00   8505   2.83   3.18   1.585   274.8   101.6   22.3   48.4	2019/12/27	1	08:00-09:00	8504	2.82	3.16	1.587	273.6	101.6	21.8	50.2
2019/12/27	2019/12/27	2	09:00-10:00		2.82	3.16	1.584	275.9		22.2	49.4
2019/12/27   5   12:00-13:00   8501   2.83   3.18   1.586   274.8   101.7   22.2   50.4	2019/12/27	3	10:00-11:00	8505	2.83	3.18	1.585	274.8	101.6	22.3	48.4
2019/12/27   6   13:00-14:00   8508   2.83   3.18   1.582   275.4   101.7   21.8   49.3	2019/12/27	4	11:00-12:00	8508	2.83	3.17	1.586	274.1	101.9	22.2	50.1
2019/12/27	2019/12/27	5	12:00-13:00	8501	2.83	3.18	1.586	274.8	101.7	22.2	50.4
2019/12/27   8   15:00-16:00   8504   2.82   3.16   1.588   273.9   101.7   22.3   49.1	2019/12/27	6	13:00-14:00	8508	2.83	3.18	1.582	275.4	101.7	21.8	49.3
2019/12/27   9   16:00-17:00   8508   2.83   3.17   1.585   275.7   101.6   21.8   49.8	2019/12/27	7	14:00-15:00	8502	2.82	3.17	1.589	275.0	101.9	21.7	51.1
2019/12/27   10	2019/12/27	8	15:00-16:00	8504	2.82	3.16	1.588	273.9	101.7	22.3	49.1
2019/12/27   11   18:00-19:00   8503   2.82   3.17   1.587   274.3   101.6   22.2   50.9   2019/12/27   12   19:00-20:00   8505   2.80   3.15   1.583   275.6   101.6   21.8   48.6   2019/12/27   13   20:00-21:00   8508   2.80   3.14   1.586   274.3   101.5   21.9   51.2   2019/12/27   14   21:00-22:00   8504   2.80   3.15   1.581   274.8   101.9   22.1   50.0   2019/12/27   15   22:00-23:00   8508   2.79   3.13   1.582   276.0   101.6   22.2   49.9   2019/12/27   16   23:00-00:00   8503   2.80   3.15   1.584   275.5   101.6   21.8   50.1   2019/12/28   17   00:00-01:00   8506   2.79   3.14   1.582   274.3   101.8   22.1   48.7   2019/12/28   18   01:00-02:00   8501   2.80   3.15   1.581   274.2   101.9   22.3   48.7   2019/12/28   19   02:00-03:00   8505   2.79   3.14   1.600   276.6   101.8   22.2   49.5   2019/12/28   20   03:00-04:00   8505   2.79   3.14   1.600   276.6   101.8   22.2   49.5   2019/12/28   21   04:00-05:00   8505   2.80   3.14   1.597   275.9   101.8   21.8   50.5   2019/12/28   22   05:00-06:00   8504   2.79   3.13   1.599   274.2   101.9   21.8   50.5   2019/12/28   23   06:00-07:00   8504   2.79   3.13   1.599   275.1   101.7   21.9   51.8   2019/12/28   24   07:00-08:00   8503   2.79   3.13   1.599   275.1   101.7   21.9   51.8   2019/12/28   24   07:00-08:00   8503   2.79   3.13   1.595   275.3   101.6   21.8   49.2   2019/12/28   24   07:00-08:00   8503   2.79   3.13   1.595   275.3   101.6   21.8   49.2   2019/12/28   26   10:00-11:00   8505   2.80   3.15   1.598   275.4   101.6   21.8   50.7   2019/12/28   27   11:00-12:00   8501   2.80   3.15   1.598   275.1   101.6   21.8   50.7   2019/12/28   28   12:00-13:00   8503   2.80   3.15   1.598   275.1   101.6   21.8   50.7   2019/12/28   28   12:00-13:00   8503   2.80   3.15   1.598   274.9   101.9   21.8   49.3   2019/12/28   28   12:00-13:00   8503   2.80   3.15   1.598   274.9   101.9   21.8   49.3   2019/12/28   28   12:00-13:00   8503   2.80   3.15   1.598   274.9   101.9   21.8   49.3   2019/12/28   28   12:00-13:00   8503   2.8	2019/12/27	9	16:00-17:00	8508	2.83	3.17	1.585	275.7	101.6	21.8	49.8
2019/12/27   12   19:00-20:00   8505   2.80   3.15   1.583   275.6   101.6   21.8   48.6	2019/12/27	10	17:00-18:00	8506	2.83	3.17	1.583	275.0	101.8	21.9	49.4
2019/12/27   13   20:00-21:00   8508   2.80   3.14   1.586   274.3   101.5   21.9   51.2	2019/12/27	11	18:00-19:00	8503	2.82	3.17	1.587	274.3	101.6	22.2	50.9
2019/12/27	2019/12/27	12	19:00-20:00	8505	2.80	3.15	1.583	275.6	101.6	21.8	48.6
2019/12/27         15         22:00-23:00         8508         2.79         3.13         1.582         276.0         101.6         22.2         49.9           2019/12/27         16         23:00-00:00         8503         2.80         3.15         1.584         275.5         101.6         21.8         50.1           2019/12/28         17         00:00-01:00         8506         2.79         3.14         1.582         274.3         101.8         22.1         48.7           2019/12/28         18         01:00-02:00         8501         2.80         3.15         1.581         274.2         101.9         22.3         48.7           2019/12/28         19         02:00-03:00         8505         2.79         3.14         1.600         276.6         101.8         22.2         49.5           2019/12/28         20         03:00-04:00         8502         2.79         3.13         1.600         276.4         101.8         22.2         50.6           2019/12/28         21         04:00-05:00         8505         2.80         3.14         1.597         275.9         101.8         21.8         50.5           2019/12/28         22         05:00-06:00         8504 <td< td=""><td>2019/12/27</td><td>13</td><td>20:00-21:00</td><td>8508</td><td>2.80</td><td>3.14</td><td colspan="2">3.14 1.586 274.3 101</td><td>101.5</td><td>21.9</td><td>51.2</td></td<>	2019/12/27	13	20:00-21:00	8508	2.80	3.14	3.14 1.586 274.3 101		101.5	21.9	51.2
2019/12/28   16   23:00-00:00   8503   2.80   3.15   1.584   275.5   101.6   21.8   50.1	2019/12/27	14	21:00-22:00	8504	2.80	3.15 1.581 274.8 101.9		101.9	22.1	50.0	
2019/12/28         17         00:00-01:00         8506         2.79         3.14         1.582         274.3         101.8         22.1         48.7           2019/12/28         18         01:00-02:00         8501         2.80         3.15         1.581         274.2         101.9         22.3         48.7           2019/12/28         19         02:00-03:00         8505         2.79         3.14         1.600         276.6         101.8         22.2         49.5           2019/12/28         20         03:00-04:00         8502         2.79         3.13         1.600         276.4         101.8         22.2         50.6           2019/12/28         21         04:00-05:00         8505         2.80         3.14         1.597         275.9         101.8         21.8         50.5           2019/12/28         22         05:00-06:00         8504         2.79         3.13         1.599         274.2         101.5         21.9         51.1           2019/12/28         23         06:00-07:00         8504         2.79         3.14         1.599         275.1         101.7         21.9         51.8           2019/12/28         24         07:00-08:00         8503 <td< td=""><td>2019/12/27</td><td>15</td><td>22:00-23:00</td><td>8508</td><td>2.79</td><td colspan="2">3.13 1.582 276.0 101.6</td><td>101.6</td><td>22.2</td><td>49.9</td></td<>	2019/12/27	15	22:00-23:00	8508	2.79	3.13 1.582 276.0 101.6		101.6	22.2	49.9	
2019/12/28         18         01:00-02:00         8501         2.80         3.15         1.581         274.2         101.9         22.3         48.7           2019/12/28         19         02:00-03:00         8505         2.79         3.14         1.600         276.6         101.8         22.2         49.5           2019/12/28         20         03:00-04:00         8502         2.79         3.13         1.600         276.4         101.8         22.2         50.6           2019/12/28         21         04:00-05:00         8505         2.80         3.14         1.597         275.9         101.8         21.8         50.5           2019/12/28         22         05:00-06:00         8504         2.79         3.13         1.599         274.2         101.5         21.9         51.1           2019/12/28         23         06:00-07:00         8504         2.79         3.14         1.599         275.1         101.7         21.9         51.8           2019/12/28         24         07:00-08:00         8503         2.79         3.13         1.592         276.6         101.6         21.9         51.6           2019/12/28         25         08:00-09:00         8508 <td< td=""><td>2019/12/27</td><td>16</td><td>23:00-00:00</td><td>8503</td><td>2.80</td><td>3.15</td><td colspan="2"></td><td>101.6</td><td>21.8</td><td>50.1</td></td<>	2019/12/27	16	23:00-00:00	8503	2.80	3.15			101.6	21.8	50.1
2019/12/28   19   02:00-03:00   8505   2.79   3.14   1.600   276.6   101.8   22.2   49.5	2019/12/28	17	00:00-01:00	8506	2.79	3.14	1.582	274.3	101.8	22.1	48.7
2019/12/28         20         03:00-04:00         8502         2.79         3.13         1.600         276.4         101.8         22.2         50.6           2019/12/28         21         04:00-05:00         8505         2.80         3.14         1.597         275.9         101.8         21.8         50.5           2019/12/28         22         05:00-06:00         8504         2.79         3.13         1.599         274.2         101.5         21.9         51.1           2019/12/28         23         06:00-07:00         8504         2.79         3.14         1.599         275.1         101.7         21.9         51.8           2019/12/28         24         07:00-08:00         8503         2.79         3.13         1.592         276.6         101.6         21.9         51.6           2019/12/28         25         08:00-09:00         8508         2.79         3.13         1.595         275.3         101.6         21.8         49.2           2019/12/28         /         09:00-10:00         Cleaning air filter and spark plug fouling, Changed spark plug if necessary           2019/12/28         26         10:00-11:00         8505         2.80         3.15         1.598         275.4	2019/12/28	18	01:00-02:00	8501	2.80	3.15	1.581	274.2	101.9	22.3	48.7
2019/12/28         21         04:00-05:00         8505         2.80         3.14         1.597         275.9         101.8         21.8         50.5           2019/12/28         22         05:00-06:00         8504         2.79         3.13         1.599         274.2         101.5         21.9         51.1           2019/12/28         23         06:00-07:00         8504         2.79         3.14         1.599         275.1         101.7         21.9         51.8           2019/12/28         24         07:00-08:00         8503         2.79         3.13         1.592         276.6         101.6         21.9         51.6           2019/12/28         25         08:00-09:00         8508         2.79         3.13         1.595         275.3         101.6         21.8         49.2           2019/12/28         /         09:00-10:00         Cleaning air filter and spark plug fouling, Changed spark plug if necessary           2019/12/28         26         10:00-11:00         8505         2.80         3.15         1.598         275.4         101.6         21.8         50.1           2019/12/28         27         11:00-12:00         8501         2.80         3.15         1.598         275.1	2019/12/28	19	02:00-03:00	8505	2.79	3.14	1.600	276.6	101.8	22.2	49.5
2019/12/28         22         05:00-06:00         8504         2.79         3.13         1.599         274.2         101.5         21.9         51.1           2019/12/28         23         06:00-07:00         8504         2.79         3.14         1.599         275.1         101.7         21.9         51.8           2019/12/28         24         07:00-08:00         8503         2.79         3.13         1.592         276.6         101.6         21.9         51.6           2019/12/28         25         08:00-09:00         8508         2.79         3.13         1.595         275.3         101.6         21.8         49.2           2019/12/28         /         09:00-10:00         Cleaning air filter and spark plug fouling, Changed spark plug if necessary           2019/12/28         26         10:00-11:00         8505         2.80         3.15         1.598         275.4         101.6         21.8         50.1           2019/12/28         27         11:00-12:00         8501         2.80         3.15         1.592         275.1         101.6         21.8         50.7           2019/12/28         28         12:00-13:00         8503         2.80         3.15         1.598         274.9	2019/12/28	20	03:00-04:00	8502	2.79	3.13	1.600	276.4	101.8	22.2	50.6
2019/12/28         23         06:00-07:00         8504         2.79         3.14         1.599         275.1         101.7         21.9         51.8           2019/12/28         24         07:00-08:00         8503         2.79         3.13         1.592         276.6         101.6         21.9         51.6           2019/12/28         25         08:00-09:00         8508         2.79         3.13         1.595         275.3         101.6         21.8         49.2           2019/12/28         /         09:00-10:00         Cleaning air filter and spark plug fouling, Changed spark plug if necessary           2019/12/28         26         10:00-11:00         8505         2.80         3.15         1.598         275.4         101.6         21.8         50.1           2019/12/28         27         11:00-12:00         8501         2.80         3.15         1.592         275.1         101.6         21.8         50.7           2019/12/28         28         12:00-13:00         8503         2.80         3.15         1.598         274.9         101.9         21.8         49.3	2019/12/28	21	04:00-05:00	8505	2.80	3.14	1.597	275.9	101.8	21.8	50.5
2019/12/28         24         07:00-08:00         8503         2.79         3.13         1.592         276.6         101.6         21.9         51.6           2019/12/28         25         08:00-09:00         8508         2.79         3.13         1.595         275.3         101.6         21.8         49.2           2019/12/28         /         09:00-10:00         Cleaning air filter and spark plug fouling, Changed spark plug if necessary           2019/12/28         26         10:00-11:00         8505         2.80         3.15         1.598         275.4         101.6         21.8         50.1           2019/12/28         27         11:00-12:00         8501         2.80         3.15         1.592         275.1         101.6         21.8         50.7           2019/12/28         28         12:00-13:00         8503         2.80         3.15         1.598         274.9         101.9         21.8         49.3	2019/12/28	22	05:00-06:00	8504	2.79	3.13	1.599	274.2	101.5	21.9	51.1
2019/12/28         25         08:00-09:00         8508         2.79         3.13         1.595         275.3         101.6         21.8         49.2           2019/12/28         /         09:00-10:00         Cleaning air filter and spark plug fouling, Changed spark plug if necessary           2019/12/28         26         10:00-11:00         8505         2.80         3.15         1.598         275.4         101.6         21.8         50.1           2019/12/28         27         11:00-12:00         8501         2.80         3.15         1.592         275.1         101.6         21.8         50.7           2019/12/28         28         12:00-13:00         8503         2.80         3.15         1.598         274.9         101.9         21.8         49.3	2019/12/28	23	06:00-07:00	8504	2.79	3.14	1.599	275.1	101.7	21.9	51.8
2019/12/28         /         09:00-10:00         Cleaning air filter and spark plug fouling, Changed spark plug if necessary           2019/12/28         26         10:00-11:00         8505         2.80         3.15         1.598         275.4         101.6         21.8         50.1           2019/12/28         27         11:00-12:00         8501         2.80         3.15         1.592         275.1         101.6         21.8         50.7           2019/12/28         28         12:00-13:00         8503         2.80         3.15         1.598         274.9         101.9         21.8         49.3	2019/12/28	24	07:00-08:00	8503	2.79	3.13	1.592	276.6	101.6	21.9	51.6
2019/12/28         26         10:00-11:00         8505         2.80         3.15         1.598         275.4         101.6         21.8         50.1           2019/12/28         27         11:00-12:00         8501         2.80         3.15         1.592         275.1         101.6         21.8         50.7           2019/12/28         28         12:00-13:00         8503         2.80         3.15         1.598         274.9         101.9         21.8         49.3	2019/12/28	25	08:00-09:00	8508	2.79	3.13	1.595	275.3	101.6	21.8	49.2
2019/12/28         27         11:00-12:00         8501         2.80         3.15         1.592         275.1         101.6         21.8         50.7           2019/12/28         28         12:00-13:00         8503         2.80         3.15         1.598         274.9         101.9         21.8         49.3	2019/12/28	1	09:00-10:00	C	leaning air	filter and sp	ark plug for	uling, Change	ed spark plug	if necessary	
2019/12/28         27         11:00-12:00         8501         2.80         3.15         1.592         275.1         101.6         21.8         50.7           2019/12/28         28         12:00-13:00         8503         2.80         3.15         1.598         274.9         101.9         21.8         49.3	2019/12/28	26	10:00-11:00	8505	2.80	3.15	1.598	275.4	101.6	21.8	50.1
2019/12/28 28 12:00-13:00 8503 2.80 3.15 1.598 274.9 101.9 21.8 49.3	2019/12/28	27	11:00-12:00		2.80	3.15	1.592		101.6	21.8	50.7
	2019/12/28	28	12:00-13:00	8503	2.80		1.598			21.8	49.3
	2019/12/28	29	13:00-14:00	8506	2.78		1.580		101.6	22.0	51.4
2019/12/28 30 14:00-15:00 8507 2.77 3.11 1.584 274.6 101.6 21.7 51.6	2019/12/28	30	14:00-15:00	8507	2.77	3.11	1.584	274.6	101.6	21.7	51.6



Manufacturer: Yongkang Nantian Industry and Trade Co., Ltd. NT1E48F

Type:

Auto Service

2019/12/28         31         15:00-16:00         8508         2.77         3.11         1.586         276.3         101.8         22.3         50.0           2019/12/28         32         16:00-17:00         8501         2.77         3.11         1.588         276.4         101.6         22.0         51.5           2019/12/28         33         17:00-18:00         8504         2.76         3.10         1.584         276.3         101.9         22.0         51.5           2019/12/28         34         18:00-19:00         8504         2.77         3.11         1.582         275.1         101.5         21.9         51.1           2019/12/28         35         19:00-20:00         8501         2.74         3.08         1.581         274.8         101.6         22.1         49.7           2019/12/28         36         20:00-21:00         8506         2.74         3.08         1.587         276.2         101.7         22.5         50.4           2019/12/28         37         21:00-22:00         8502         2.72         3.06         1.588         275.0         101.6         22.1         50.1           2019/12/28         38         22:00-23:00         8507 <td< th=""><th>2019/12/28 2019/12/28 2019/12/28 2019/12/28 2019/12/28 2019/12/28 2019/12/28 2019/12/28</th></td<>	2019/12/28 2019/12/28 2019/12/28 2019/12/28 2019/12/28 2019/12/28 2019/12/28 2019/12/28
2019/12/28         33         17:00-18:00         8504         2.76         3.10         1.584         276.3         101.9         22.0         51.5           2019/12/28         34         18:00-19:00         8504         2.77         3.11         1.582         275.1         101.5         21.9         51.1           2019/12/28         35         19:00-20:00         8501         2.74         3.08         1.581         274.8         101.6         22.1         49.7           2019/12/28         36         20:00-21:00         8506         2.74         3.08         1.587         276.2         101.7         22.5         50.4           2019/12/28         37         21:00-22:00         8502         2.72         3.06         1.588         275.0         101.6         22.1         50.1           2019/12/28         38         22:00-23:00         8507         2.74         3.07         1.584         276.6         101.5         22.5         52.2           2019/12/28         39         23:00-00:00         8508         2.73         3.07         1.588         274.2         101.9         21.7         51.6	2019/12/28 2019/12/28 2019/12/28 2019/12/28 2019/12/28 2019/12/28 2019/12/28
2019/12/28         34         18:00-19:00         8504         2.77         3.11         1.582         275.1         101.5         21.9         51.1           2019/12/28         35         19:00-20:00         8501         2.74         3.08         1.581         274.8         101.6         22.1         49.7           2019/12/28         36         20:00-21:00         8506         2.74         3.08         1.587         276.2         101.7         22.5         50.4           2019/12/28         37         21:00-22:00         8502         2.72         3.06         1.588         275.0         101.6         22.1         50.1           2019/12/28         38         22:00-23:00         8507         2.74         3.07         1.584         276.6         101.5         22.5         52.2           2019/12/28         39         23:00-00:00         8508         2.73         3.07         1.588         274.2         101.9         21.7         51.6	2019/12/28 2019/12/28 2019/12/28 2019/12/28 2019/12/28 2019/12/28
2019/12/28         35         19:00-20:00         8501         2.74         3.08         1.581         274.8         101.6         22.1         49.7           2019/12/28         36         20:00-21:00         8506         2.74         3.08         1.587         276.2         101.7         22.5         50.4           2019/12/28         37         21:00-22:00         8502         2.72         3.06         1.588         275.0         101.6         22.1         50.1           2019/12/28         38         22:00-23:00         8507         2.74         3.07         1.584         276.6         101.5         22.5         52.2           2019/12/28         39         23:00-00:00         8508         2.73         3.07         1.588         274.2         101.9         21.7         51.6	2019/12/28 2019/12/28 2019/12/28 2019/12/28 2019/12/28
2019/12/28         36         20:00-21:00         8506         2.74         3.08         1.587         276.2         101.7         22.5         50.4           2019/12/28         37         21:00-22:00         8502         2.72         3.06         1.588         275.0         101.6         22.1         50.1           2019/12/28         38         22:00-23:00         8507         2.74         3.07         1.584         276.6         101.5         22.5         52.2           2019/12/28         39         23:00-00:00         8508         2.73         3.07         1.588         274.2         101.9         21.7         51.6	2019/12/28 2019/12/28 2019/12/28 2019/12/28
2019/12/28     37     21:00-22:00     8502     2.72     3.06     1.588     275.0     101.6     22.1     50.1       2019/12/28     38     22:00-23:00     8507     2.74     3.07     1.584     276.6     101.5     22.5     52.2       2019/12/28     39     23:00-00:00     8508     2.73     3.07     1.588     274.2     101.9     21.7     51.6	2019/12/28 2019/12/28 2019/12/28
2019/12/28         38         22:00-23:00         8507         2.74         3.07         1.584         276.6         101.5         22.5         52.2           2019/12/28         39         23:00-00:00         8508         2.73         3.07         1.588         274.2         101.9         21.7         51.6	2019/12/28 2019/12/28
2019/12/28 39 23:00-00:00 8508 2.73 3.07 1.588 274.2 101.9 21.7 51.6	2019/12/28
2019/12/29 40 00:00-01:00 8506 2.74 3.08 1.585 274.9 101.9 22.4 52.1	
	2019/12/29
2019/12/29 41 01:00-02:00 8501 2.74 3.08 1.588 274.8 101.5 22.1 50.2	2019/12/29
2019/12/29 42 02:00-03:00 8503 2.73 3.06 1.581 274.8 101.7 22.0 51.5	2019/12/29
2019/12/29 43 03:00-04:00 8502 2.73 3.06 1.584 274.5 101.5 22.5 51.8	2019/12/29
2019/12/29 44 04:00-05:00 8502 2.69 3.02 1.590 276.0 101.9 22.5 50.8	2019/12/29
2019/12/29 45 05:00-06:00 8504 2.70 3.03 1.582 275.7 101.6 21.7 51.5	2019/12/29
2019/12/29 46 06:00-07:00 8505 2.69 3.02 1.583 276.1 101.6 22.0 52.1	2019/12/29
2019/12/29 47 07:00-08:00 8507 2.69 3.02 1.583 275.9 101.8 22.3 49.6	2019/12/29
2019/12/29 48 08:00-09:00 8507 2.68 3.01 1.583 274.3 101.9 22.5 51.7	2019/12/29
2019/12/29 49 09:00-10:00 8507 2.70 3.03 1.589 275.7 101.6 21.9 50.3	2019/12/29
2019/12/29 50 10:00-11:00 8504 2.69 3.02 1.586 276.4 101.8 21.8 51.3	2019/12/29
2019/12/29 / 11:00-12:00 Cleaning air filter and spark plug fouling, Changed spark plug if necessary	2019/12/29

## PARTIAL MODEL INFORMATION DOCUMENT

No.: NT1E48F-ext.00

# Nantian Industry & trade

Yongkang Nantian Industry and Trade Co., Ltd.

ENGINE TYPE : NT1E48F

SUBJECT : NRMM EMISSION

**LEGAL BASIS** : 2016/1628/EU

Date : 2019-12-06<sub>[YYYY-MM-DD]</sub>

Approval : Runsheng Tie

Issue Date: 2019-12-06

New approval

#### **AMENDMENT**

Version	Approval No.	Modification / Correction	Date
-	-	-	-
-	-	-	-
-	-	-	-
-	-	-	-
-	-	-	-

#### CONTENT

1.	General information
2.	Common design parameters of engine family4
3.	Essential characteristics of the engine type(s)6
Attachment 1	Photographs of the engines
Attachment 2	Drawings of the engines
Attachment 3	Manufacturer's declaration on compliance with Regulation (EU) 2016/162834
Attachment 4	Manufacturer's statement on compliance with the exhaust emission limits when use fuels other than the reference fuels
Attachment 5	Overview of the emission control strategy for electronically controlled engines35
Attachment 6	The functional operational characteristics of the NOx control measures and inducement system 35
Attachment 7	The functional operational characteristics of the particulate control measures35
Attachment 8	Manufacturer's declaration, and supporting test reports or data, on deterioration factors36
Attachment 9	Manufacturer's declaration, and supporting test reports or data, of the infrequent regeneration adjustment factors
Attachment 10	The physical connector required to receive the torque signal from the engine Electronic control Unit (ECU) during the in-service monitoring test
Attachment 11	Manufacturer's declaration and supporting data on tampering prevention for emission control systems
Attachment 12	List of scheduled for emission-related maintenance requirements39

Issue Date: 2019-12-06

New approval

#### Part A

1.	General information		
1.1.	Make (trade name(s) of manufacturer)	:	Nantian Industry & trade
1.2.	Commercial name(s) (if applicable)	:	N/A
1.3.	Company name and address of manufacturer	:	Yongkang Nantian Industry and Trade Co., Ltd. NO.21 Jintong Road, Zhiying Phase II Industrial Zone, Zhiying Town, Yongkang City, Jinhua City, Zhejiang Province, China
1.4.	Name and address of manufacturer's	:	VALEX S.p.A
	authorised representative (if any)		Via Lago Maggiore, 24-36015 Schio(VI) ITALY
1.5.	Name(s) and address(es) of assembly/manufacture plant(s)	:	Same as above 1.3.
1.6.	Engine type designation/engine family designation/FT	:	Parent engine: NT1E48F Commercial names: N/A Engine within family: NT1E45F-1 Commercial names: N/A
1.7.	Category and sub-category of the engine	:	Category: NRSh
	type/engine family		Sub-category: NRSh-v-1b
1.8.	Emissions durability period category	:	50hCat 1 (Consumer products)
1.9.	Emissions stage	:	V/Special Purpose Engine (SPE)
1.10.	In case of NRS <19 kW only, engine family consisting exclusively of engine types for snow throwers	:	<del>Yes/</del> No
1.11.	Reference power is	:	rated net power/maximum net power
1.12.	Primary NRSC test cycle	:	C1/C2/D2/E2/E3/F/G1/G2/G3/H
1.12.1.	In case of variable speed IWP category only, Additional propulsion test cycle	:	Not applicable <del>/E2/E3</del>
1.12.2.	In case of IWP category only, additional auxiliary NRSC test cycle	:	Not applicable/ <del>D2/C1</del>
1.13.	Transient test cycle		Not applicable/NRTC/LSI-NRTC
1.14.	Restrictions on use (if applicable)	:	N/A

Issue Date: 2019-12-06

New approval

Part B		
2.	Common design parameters of engine family	
2.1.	Combustion Cycle	: four stroke cycle/two stroke cycle/rotary/other (specify)
2.2.	Ignition Type	: Compression ignition/spark ignition
2.3.	Configuration of the cylinders	
2.3.1.	Position of the cylinders in the block	: Single/V/in-line/opposed/radial/other(specify)
2.3.2.	Bore centre to centre dimension (mm)	: N/A
<b>2.4.</b> 2.4.1.	Combustion chamber type/design Open chamber/divided	: Hemispheric chamber
	chamber/other(specify)	
2.4.2.	Valve and porting configuration	: Refer to drawing No. 002
2.4.3.	Number of valves per cylinder	: One in and one out
2.5.	Range of swept volume per cylinder (cm <sup>3</sup> )	: See item 3.6.4. in Part C
2.6.	Main Cooling medium	: Air/ <del>Water/Oil</del>
2.7.	Method of air aspiration	: naturally aspirated <del>/pressure charged/pressure charged with charge cooler</del>
2.8.	Fuel	
2.8.1.	Fuel Type	: Diesel (non-road gas-oil)/Ethanol for dedicated- compression ignition engines (ED95)/Petrol (E10)/Ethanol (E85)/Natural- gas/Biomethane/Liquid Petroleum Gas (LPG)
2.8.1.1.	Sub Fuel type (Natural gas/Biomethane only)	: Universal fuel - high calorific fuel (H-gas) and low- calorific fuel (L-gas)/Restricted fuel - high calorific- fuel (H-gas)/Restricted fuel - low calorific fuel (L- gas)/Fuel specific (LNG)
2.8.2.	Fuelling arrangement	: Liquid-fuel only/Gaseous-fuel only/Dual-fuel type 1A/Dual-fuel type 1B/Dual-fuel type 2A/Dual-fuel type 2B/Dual-fuel type 3B
2.8.3.	list of additional fuels, fuel mixtures or	: N/A
	emulsions suitable for use by the engine, as	
	declared by the manufacturer in accordance	
	with point 1.2.3 of Annex I to Delegated	
	Regulation (EU) 2017/654 (provide reference	
	to recognised standard or specification)	
2.8.4.	Lubricant added to fuel	: Yes <del>/No</del>
2.8.4.1.	Specification	: 2T,FD
2.8.4.2.	Ratio of fuel to oil	: 40:1
2.8.5.	Fuel supply type	: Pump (high pressure) line and injector/in-line pump or distributor pump/Unit injector/Common-rail/Carburettor/port injector/direct injector/Mixing-unit/other(specify):
2.9.	Engine management systems	: mechanical/electronic control strategy (2)
2.10.	Miscellaneous devices	
2.10.1.	Exhaust gas recirculation: Yes/No	: No
	(if yes, complete section 3.10.1. and provide	
	a schematic diagram of the location and	

NO.21 Jintong Road, Zhiying Phase II Industrial Zone, Zhiying Town, Yongkang City, Jinhua City, Zhejiang Province, China

Information document: NT1E48F-ext.00

New approval Issue Date: 2019-12-06

order of the devices)

	order of the devices)		
2.10.2.	Water injection: Yes/No	:	No
	(if yes, complete section 3.10.2. and provide		
	a schematic diagram of the location and		
	order of the devices)		
2.10.3.	Air injection: Yes/No	:	No
	(if yes, complete section 3.10.3. and provide		
	a schematic diagram of the location and		
	order of the devices)		
2.10.4.	Others: Yes/No	:	No
	(if yes, complete section 3.10.4 and provide a		
	schematic diagram of the location and order		
	of the devices)		
2.11.	Exhaust after-treatment system (if yes	:	Yes <del>/No</del>
	provide a schematic diagram of the location		
	and order of the devices)		
2.11.1.	Oxidation catalyst	:	Yes <del>/No</del>
	(if yes, complete section 3.11.2.)		
2.11.2.	DeNOx system with selective reduction of	:	<del>Yes/</del> No
	NOx (addition of reducing agent)		
	(if yes, complete section 3.11.3.)		
2.11.3.	Other DeNOx systems	:	<del>Yes/</del> No
	(if yes, complete section 3.11.3.)		
2.11.4.	Three-way catalyst combining oxidation and	:	<del>Yes/</del> No
	NOx reduction		
	(if yes, complete section 3.11.3.)		
2.11.5.	Particulate after-treatment system with	:	<del>Yes/</del> No
	passive regeneration		
	(if yes, complete section 3.11.4.)		
2.11.5.1.	Wall-flow/non-wall-flow	:	N/A
2.11.6.	Particulate trap with active regeneration	:	<del>Yes/</del> No
	(if yes, complete section 3.11.4.)		
2.11.6.1.	Wall-flow/non-wall-flow	:	N/A
2.11.7.	Other particulate after-treatment systems	:	<del>Yes/</del> No
	(if yes, complete section 3.11.4.)		
2.11.8.	Other after-treatment devices (specify)	:	<del>Yes/</del> No
	(if yes, complete section 3.11.5.)		
2.11.9.	Other devices or features that have a strong	:	<del>Yes/</del> No
	influence on emissions		

(if yes, complete section 3.11.7.)

New approval

Issue Date: 2019-12-06

#### Part C

## 3. Essential characteristics of the engine type(s)

Item	Item Description		no	ation	Parent engine/	Engine types within the engine family (if applicable)	
Number			Test Installation		engine type	Type 1	
3.1	Engine Identification						
3.1.1.	Engine type designation			Χ	NT1E48F	NT1E45F-1	
3.1.2.	Engine type designation shown on engine marking:			Χ	Yes	Yes	
3.1.3.	Location of the statutory marking:			Χ	Refer to drawing No. 001	Refer to drawing No. 001	
3.1.4.	Method of attachment of the statutory marking:			Χ	By engraving and/or labelling	By engraving and/or labelling	
3.1.5.	Drawings of the location of the engine identification number			Χ	Refer to drawing No. 001	Refer to drawing No. 001	
	(complete example with dimensions):						
3.2.	Performance Parameters						
3.2.1.	Declared rated speed (rpm):	Х			8500	8500	
3.2.1.1.	Fuel delivery/stroke (mm³) for diesel engine, fuel flow (g/h)			Χ	1600	1410	
	for other engines, at rated net power:						
3.2.1.2.	Declared rated net power (kW):	Х			2.7	2.7	
3.2.2.	Maximum power speed(rpm):			Χ	Same as above 3.2.1.	Same as above 3.2.1.	
3.2.2.1.	Fuel delivery/stroke (mm <sup>3</sup> ) for diesel engine, fuel flow (g/h)			Χ	Same as above 3.2.1.1.	Same as above 3.2.1.1.	
	for other engines, at maximum net power						
3.2.2.2.	Maximum net power (kW):	Χ		Χ	Same as above 3.2.1.2.	Same as above 3.2.1.2.	
3.2.3.	Declared maximum torque speed (rpm):	Χ			6000	6500	
3.2.3.1.	Fuel delivery/stroke (mm <sup>3</sup> ) for diesel engine, fuel flow (g/h)			Χ	1560	1400	
	for other engines, at maximum torque speed:						
3.2.3.2.	Declared maximum torque (Nm):	Х			2.9	2.9	

Item	Item Description	Test	ion	Parent engine/	Engine types within the engine family (if applicable)
Number			Installation	engine type	Type 1
3.2.4.	Declared 100% test speed:	Х		Same as above 3.2.1.	Same as above 3.2.1.
3.2.5.	Declared Intermediate test speed:	Х		N/A	N/A
3.2.6.	Idle speed (rpm)	Х		3200	3200
3.2.7.	Maximum no load speed (rpm):	Х		11500	11500
3.2.8.	Declared minimum torque (Nm)	Χ		N/A	N/A
3.3.	Run-in procedure				
3.3.1.	Run in time:	Χ		N/A	N/A
3.3.2.	Run-in cycle:	Х		N/A	N/A
3.4.	Engine test				
3.4.1.	Specific fixture required: Yes/No	Χ		No	No
3.4.1.1.	Description, including photographs and/or drawings, of the system for mounting the engine on the test bench including the power transmission shaft for connection to the dynamometer:	Х		N/A	N/A
3.4.2.	Exhaust mixing chamber permitted by manufacturer: Yes/No	Χ		No	No
3.4.2.1.	exhaust mixing chamber description, photograph and/or drawing:	Х		N/A	N/A
3.4.3.	Manufacturers chosen NRSC: RMC/Discrete mode	Χ		Discrete mode	Discrete mode
3.4.4.	Additional NRSC: E2/D2/C1	Χ		N/A	N/A
3.4.5.	Number of pre-conditioning cycles prior to transient test	Χ		N/A	N/A
3.4.6.	Pre-conditioning for RMC NRSC: Steady-state operation/RMC	Х		N/A	N/A

ltem Number			Installation	Jation	Parent engine/	Engine types within the engine family (if applicable)
	Item Description			Homologation	engine type	Type 1
3.4.6.1.	In case of RMC, number of pre-conditioning RMC prior to RMC NRSC test	X	_		N/A	N/A
3.5.	Lubrication system					
3.5.1.	Lubricant temperature					
3.5.1.1.	Minimum (deg. °C):	Χ			N/A	N/A
3.5.1.2.	Maximum (deg. °C):	Χ			N/A	N/A
3.6.	Combustion Cylinder					
3.6.1.	Bore(mm):			Χ	48	45
3.6.2.	Stroke(mm):			Χ	34	35
3.6.3.	Number of cylinders:			Χ	1	1
3.6.4.	Engine total swept volume (cm <sup>3</sup> ):			Χ	61.5	55.7
3.6.5.	Swept volume per cylinder as % of parent engine:			Χ	100%	90.6%
3.6.6.	Volumetric compression ratio:			Χ	8 :1	8.2 :1
3.6.7.	Combustion system description:			Χ	Spark ignition	Spark ignition
3.6.8.	Drawings of combustion chamber and piston crown:			Χ	Refer to drawing no. 002 and 003	Refer to drawing no. 002 and 003
3.6.9.	Minimum cross sectional area of inlet and outlet ports (mm²):			Χ	Inlet 255.5 mm <sup>2</sup> , Outlet 266.8 mm <sup>2</sup>	Inlet 247.7 mm <sup>2</sup> , Outlet 244.7 mm <sup>2</sup>
3.6.10.	Valve timing					
3.6.10.1.	Maximum lift and angles of opening and closing in relation to dead centre or equivalent data:			Χ	Refer to drawing No. 005	Refer to drawing No. 005
3.6.10.2.	Reference and/or setting range:			Χ	N/A	N/A
3.6.10.3.	Variable valve timing system: Yes/No			Χ	No	No
3.6.10.3.1.	Type: continuous/(on/off)			Χ	N/A	N/A

ltem Number	Item Description		nc		Parent engine/	Engine types within the engine family (if applicable)
		Test	Installation		engine type	Type 1
3.6.10.3.2.	Cam phase shift angle:			Χ	N/A	N/A
3.6.11.	Porting configuration					
3.6.11.1.	positon, size and number:			Χ	Refer to drawing no. 002 and 003	Refer to drawing no. 002 and 003
3.7.	Cooling system					
3.7.1.	Liquid cooling				N/A	N/A
3.7.1.1.	Nature of liquid:			Χ	No	No
3.7.1.2.	Circulating pumps: Yes/No			Χ	N/A	N/A
3.7.1.2.1.	type(s):			Χ	N/A	N/A
3.7.1.2.2.	Drive ratio(s):			Χ	N/A	N/A
3.7.1.3.	Minimum coolant temperature at outlet (deg. °C):	Х			N/A	N/A
3.7.1.4.	Maximum coolant temperature at outlet (deg. °C):	Х				
3.7.2.	Air cooling					
3.7.2.1.	fan: Yes/No			Χ	Yes	Yes
3.7.2.1.1.	type(s):			Χ	N/A	N/A
3.7.2.1.2.	Drive ratio(s):			Χ	N/A	N/A
3.7.2.2.	Maximum temperature at reference point (deg. °C):			Χ	290	280
3.7.2.2.1.	Reference point location			Χ	Spark plug washer	Spark plug washer
3.8.	Aspiration					
3.8.1.	Maximum allowable intake depression at 100% engine speed and at 100% load (kPa)	Х	X			
3.8.1.1.	With clean air cleaner:	Х	Х		-1.9	-1.9
3.8.1.2.	With dirty air cleaner:	Х	Х		-1.9	-1.9
3.8.1.3.	Location, of measurement:	Х	Х		Behind air filter	Behind air filter

ltem Number	Item Description	Test	on	ation	Parent engine/ engine type	Engine types within the engine family (if applicable)
			Installation	Homologation		Type 1
3.8.2.	Pressure charger(s): Yes/No			Χ	No	No
3.8.2.1.	Type(s):			Χ	N/A	N/A
3.8.2.2.	Description and schematic diagram of the system (e.g. maximum charge pressure, waste gate, VGT, Twin turbo, etc.):			X	N/A	N/A
3.8.3.	Charge air cooler: Yes/No	Х	Х		No	No
3.8.3.1.	Type: air-air/air-water/other(specify)		Х		N/A	N/A
3.8.3.2.	Maximum charge air cooler outlet temperature at 100% speed and 100% load (deg. °C):	Х	Х		N/A	N/A
3.8.3.3.	Maximum allowable pressure drop across charge cooler at 100% engine speed and at 100% load (kPa):	Х	X		N/A	N/A
3.8.4.	Intake throttle valve: Yes/No			Χ	Yes	Yes
3.8.5.	Device for recycling crankcase gases: Yes/No			Χ	No	No
3.8.5.1.	If yes, description and drawings:			Χ	N/A	N/A
3.8.5.2.	If no, compliance with paragraph 6.10 of Annex VI to Delegated Regulation (EU) 2017/654: Yes/No	Х			N/A	N/A
3.8.6.	Inlet path					
3.8.6.1.	Description of inlet path, (with drawings, photographs and/or part numbers):			Χ	Refer to drawing No. 008	Refer to drawing No. 008
3.8.7.	Air filter			Χ	Yes	Yes
3.8.7.1.	Type:			Χ	43F	43F
3.8.8.	Intake air-silencer				N/A	N/A
3.8.1.1.	Type:			Χ	N/A	N/A

ltem Number	Item Description		nc	ation	Parent engine/	Engine types within the engine family (if applicable)
		Test	Installation	Homologation	engine type	Type 1
3.9.	Exhaust system					
3.9.1.	Description of the exhaust system (with drawings, photos and/or part numbers as required):			Х	Refer to drawing No. 007	Refer to drawing No. 007
3.9.2.	Maximum exhaust temperature (deg. °C):	Χ			650	650
3.9.3.	Maximum permissible exhaust backpressure at 100% engine speed and at 100% load (kPa):	Х	Х		5.0	5.0
3.9.3.1.	Location of measurement:	Х	Χ		Inlet of muffler	Inlet of muffler
3.9.4.	Exhaust backpressure at loading level specified by manufacturer for variable restriction after-treatment at start of test (kPa):	X			N/A	N/A
3.9.4.1.	Location and speed/load conditions:	Х			N/A	N/A
3.9.5.	Exhaust throttle valve: Yes/No			Χ	No	No
3.10.	Miscellaneous devices: Yes/No				No	No
3.10.1.	Exhaust gas recirculation (EGR)				N/A	N/A
3.10.1.1.	Characteristics: cooled/uncooled, high pressure/low pressure/other (specify):			Χ	N/A	N/A
3.10.2.	Water injection				N/A	N/A
3.10.2.1.	Operation principle:			Χ	N/A	N/A
3.10.3.	Air injection				N/A	N/A
3.10.3.1.	Operation principle:			Χ	N/A	N/A
3.10.4.	Other(s)				N/A	N/A
3.10.4.1.	Type(s):			Χ	N/A	N/A
3.11.	Exhaust after-treatment system					

ltem Number	Item Description		on	gation	Parent engine/	Engine types within the engine family (if applicable)
		Test	Installation	Homologation	engine type	Type 1
3.11.1.	Location		Х		Inside the muffler	Inside the muffler
3.11.1.1.	Place(s) and maximum/minimum distance(s) from engine to first after-treatment device:		Х		33mm/27mm	33mm/27mm
3.11.1.2.	Maximum temperature drop from exhaust or turbine outlet to first after-treatment device (deg. °C) if stated:	Х	Х		N/A	N/A
3.11.1.2.1.	Test conditions for measurement:	Х	Х		N/A	N/A
3.11.1.3.	Minimum temperature at inlet to first after-treatment device (deg. C), if stated:	Х	Х		N/A	N/A
3.11.1.3.1.	Test conditions for measurement:	Х	Х		N/A	N/A
3.11.2.	Oxidation catalyst					
3.11.2.1.	Number of catalytic converters and elements:			Χ	1	1
3.11.2.2.	Dimensions and volume of the catalytic converter(s):			Χ	Ф35*21mm, volume: 17.1cm <sup>3</sup>	Ф35*21mm, volume: 17.1cm <sup>3</sup>
3.11.2.3.	Total charge of precious metals:			Χ	50g/ft <sup>3</sup>	50g/ft <sup>3</sup>
3.11.2.4.	Relative concentration of each compound:			Χ	Pt/Pd/Rh=1/0/0	Pt/Pd/Rh=1/0/0
3.11.2.5.	Substrate (structure and material):			Χ	Honeycomb, 0Cr21A16	Honeycomb, 0Cr21A16
3.11.2.6.	Cell density:			Χ	400	400
3.11.2.7.	Type of casing for the catalytic converter(s):			Χ	Steel casing	Steel casing
3.11.3.	Catalytic exhaust gas after treatment system for NO <sub>x</sub> or three way catalyst					
3.11.3.1.	Type:			Χ	N/A	N/A
3.11.3.2.	Number of catalytic converters and elements:			Χ	N/A	N/A
3.11.3.3.	Type of catalytic action:			Χ	N/A	N/A
3.11.3.4.	Dimensions and volume of the catalytic converter(s):			Χ	N/A	N/A

Item Number	Item Description		Installation	Homologation	Parent engine/ engine type	Engine types within the engine family (if applicable)  Type 1	
3.11.3.5.	Total charge of precious metals:	Test	_		N/A	N/A	
3.11.3.6.	Relative concentration of each compound:			Χ	N/A	N/A	
3.11.3.7.	Substrate (structure and material):			Χ	N/A	N/A	
3.11.3.8.	Cell density:			Χ	N/A	N/A	
3.11.3.9.	Type of casing for the catalytic converter(s):			Χ	N/A	N/A	
3.11.3.10.	Method of regeneration:	Х		Χ	N/A	N/A	
3.11.3.10.1.	Infrequent regeneration: Yes/No:	Х			No	No	
3.11.3.11.	Normal operating temperature range (deg. °C):	Х	Χ		N/A	N/A	
3.11.3.12.	Consumable reagent: Yes/No			Χ	No	No	
3.11.3.12.1.	Type and concentration of reagent needed for catalytic action:			X	N/A	N/A	
3.11.3.12.2.	Lowest concentration of the active ingredient present in the reagent that does not activate warning system (CD <sub>min</sub> ) (%vol):			X	N/A	N/A	
3.11.3.12.3.	Normal operational temperature range of reagent:		Χ		N/A	N/A	
3.11.3.12.4.	International standard:		Χ	Χ	N/A	N/A	
3.11.3.13.	NO <sub>x</sub> sensor(s): Yes/No			Χ	No	No	
3.11.3.13.1.	Type:			Χ	N/A	N/A	
3.11.3.13.2.	Location(s)			Χ	N/A	N/A	
3.11.3.14.	Oxygen sensor(s): Yes/No			Χ	No	No	
3.11.3.14.1.	Type:			Χ	N/A	N/A	
3.11.3.14.2.	Location(s):			Χ	N/A	N/A	
3.11.4.	Particulate trap				N/A	N/A	

ltem Number	Item Description		Installation	Homologation	Parent engine/ engine type	Engine types within the engine family (if applicable)	
		Test	nsta	Hom		Type 1	
3.11.4.1.	Type of filtration: through flow/partial flow/wall flow/other (specify)				N/A	N/A	
3.11.4.2'.	Make:			Χ	N/A	N/A	
3.11.4.2.	Type:			Χ	N/A	N/A	
3.11.4.3.	Dimensions and capacity of the particulate trap:			Χ	N/A	N/A	
3.11.4.4.	Location place(s) and maximum and minimum distance(s) from engine:		X		N/A	N/A	
3.11.4.5.	Method or system of regeneration, description and/or drawing:			Χ	N/A	N/A	
3.11.4.5.1.	Infrequent regeneration: Yes/No			Χ	No	No	
3.11.4.5.2.	Minimum exhaust gas temperature for initiating regeneration procedure (deg. °C):			Χ	N/A	N/A	
3.11.4.6.	Catalytic coating: Yes/No			Χ	No	No	
3.11.4.6.1.	Type of catalytic action:			Χ	N/A	N/A	
3.11.4.7.	Fuel borne catalyst (FBC): Yes/No			Χ	No	No	
3.11.4.8.	Normal operating temperature range (deg. °C):			Χ	N/A	N/A	
3.11.4.9.	Normal operating pressure range (kPa)			Χ	N/A	N/A	
3.11.4.10.	Storage capacity soot/ash [g]:			Χ	N/A	N/A	
3.11.4.11.	Oxygen sensor(s): Yes/No			Χ	N/A	N/A	
3.11.4.11.1.	Type:			Χ	N/A	N/A	
3.11.4.11.2.	Location(s):			Χ	N/A	N/A	
3.11.5.	Other systems				N/A	N/A	
3.11.5.1.	Description and operation:			Χ	N/A	N/A	

ltem Number	Item Description		Installation	Homologation	Parent engine/ engine type	Engine types within the engine family (if applicable)  Type 1	
3.11.6.	Infrequent Regeneration	Test	=	_	N/A	N/A	
3.11.6.1.	Number of cycles with regeneration	Х			N/A	N/A	
3.11.6.2.	Number of cycles without regeneration	Х	+		N/A	N/A	
3.11.7.	Other device(s) or feature(s)				N/A	N/A	
3.11.7.1.	Type(s):			Х	N/A	N/A	
3.12.	Fuel feed for liquid-fuelled CI or, where applicable, dual-fuel engines					N/A	
3.12.1.	Feed pump				N/A	N/A	
3.12.1.1.	Pressure (kPa) or characteristic diagram:			Χ	N/A	N/A	
3.12.2.	Injection system				N/A	N/A	
3.12.2.1.	Pump				N/A	N/A	
3.12.2.1.1.	Type(s):			Χ	N/A	N/A	
3.12.2.1.2.	Rated pump speed (rpm):			Χ	N/A	N/A	
3.12.2.1.3.	mm <sup>3</sup> per stroke or cycle at full injection at rated pump speed:			Χ	N/A	N/A	
3.12.2.1.4.	Torque peak pump speed (rpm):			Χ	N/A	N/A	
3.12.2.1.5.	mm³ per stroke or cycle at full injection at torque peak pump speed			Χ	N/A	N/A	
3.12.2.1.6.	Characteristic diagram:			Χ	N/A	N/A	
3.12.2.1.7.	Method used: on engine/on pump bench			Χ	N/A	N/A	
3.12.2.2.	Injection timing				N/A	N/A	
3.12.2.2.1.	Injection timing curve:			Х	N/A	N/A	
3.12.2.2.2.	Static Timing:			Х	N/A	N/A	
3.12.2.3.	Injection piping				N/A	N/A	

New approval

Item			on	Jation	Parent engine/	Engine types within the engine family (if applicable)
Number	Item Description	Test	Installation	Homologation	engine type	Type 1
3.12.2.3.1.	Length(s) (mm):			Χ	N/A	N/A
3.12.2.3.2.	Internal diameter (mm):			Χ	N/A	N/A
3.12.2.4.	Common rail: Yes/No			Χ	No	No
3.12.2.4.1.	Type:			Χ	N/A	N/A
3.12.3.	Injector(s)				N/A	N/A
3.12.3.1.	Type(s):			Χ	N/A	N/A
3.12.3.2.	Opening pressure (kPa):			Χ	N/A	N/A
3.12.4.	Electronic control unit (ECU): Yes/No			Χ	No	No
3.12.4.1.	Type(s):			Χ	N/A	N/A
3.12.4.2.	Software calibration number(s):			Χ	N/A	N/A
3.12.4.3.	Communication standard(s) for access to data stream information: ISO 27145 with ISO 15765-4 (CAN-based)/ISO 27145 with ISO 13400 (TCP/IP-based)/SAE J1939-73	Х		X	N/A	N/A
3.12.5.	Governor				N/A	N/A
3.12.5.1.	Type(s):			Χ	N/A	N/A
3.12.5.2.	Speed at which cut-off starts under full load:			Χ	N/A	N/A
3.12.5.3.	Maximum no-load speed:			Χ	N/A	N/A
3.12.5.4.	Idle speed:			Χ	N/A	N/A
3.12.6.	Cold-start system: Yes/No			Χ	No	No
3.12.6.1.	Type(s):			Χ	N/A	N/A
3.12.6.2.	Description:			Χ	N/A	N/A
3.12.7.	Fuel temperature at the inlet to the fuel injection pump				N/A	N/A
3.12.7.1.	Minimum (deg. °C):	Х			N/A	N/A

Item Number	Item Description		Installation	Homologation	Parent engine/ engine type	Engine types within the engine family (if applicable)
		Test	Inst	Hon		Type 1
3.12.7.2.	Maximum (deg. °C):	X			N/A	N/A
3.13.	Fuel feed for liquid fuel spark ignition engine					
3.13.1.	Carburettor				Refer to drawing No. 004	Refer to drawing No. 004
3.13.1.1.	Type(s):			Χ	WT966, MC16A-09, MC16E14-4	WT966, MC16A-09, MC16E14-4
3.13.2.	Port fuel injection:				N/A	N/A
3.13.2.1.	single-point / multi-point			Χ	N/A	N/A
3.13.2.2'.	Make:			Χ	N/A	N/A
3.13.2.2.	Type(s):			Χ	N/A	N/A
3.13.3.	Direct injection:				N/A	N/A
3.13.3.1.	Type(s):			Χ	N/A	N/A
3.13.4.	Fuel temperature at location specified by manufacturer				N/A	N/A
3.13.4.1.	Location:	Х			N/A	N/A
3.13.4.2.	Minimum (deg. °C)	Х			N/A	N/A
3.13.4.3.	Maximum (deg. °C)	Х			N/A	N/A
3.14.	Fuel feed for gaseous fuel engines or where applicable,					
	dual fuel engines (in the case of systems laid out in a					
	different manner, supply equivalent information)					
3.14.1.	Fuel: LPG /NG-H/NG-L /NG-HL/LNG/Fuel specific LNG	Х		Χ	N/A	N/A
3.14.2.	Pressure regulator(s)/vaporiser(s)				N/A	N/A
3.14.2.1.	Type(s)			Χ	N/A	N/A
3.14.2.2.	Number of pressure reduction stages			Χ	N/A	N/A
3.14.2.3.	Pressure in final stage minimum and maximum. (kPa)			Χ	N/A	N/A
3.14.2.4.	Number of main adjustment points:			Χ	N/A	N/A

3.14.2.5. 3.14.3.1. 3.14.3.1.1. 3.14.4.1. 3.14.4.2. 3.14.4.2. 3.14.4.2. 3.14.4.3.	Item Description		ion	gation	Parent engine/	Engine types within the engine family (if applicable)	
3.14.3.1.   3.14.3.1.   3.14.4.   3.14.4.2.   3.14.4.2.   3.14.4.3.	item Description		Installation	Homologation	engine type	Type 1	
3.14.3.1. 3.14.3.1.1. 3.14.4.1. 3.14.4.2'. 3.14.4.2. 3.14.4.2. 3.14.4.3.	Number of idle adjustment points:				N/A	N/A	
3.14.3.1.1. 3.14.4.1. 3.14.4.2. 3.14.4.2. 3.14.4.3.	Fuelling system: mixing unit/gas injection/liquid injection/direct injection			Х	N/A	N/A	
3.14.4.1.   3.14.4.2'.   3.14.4.2.   3.14.4.3.	Mixture strength regulation				N/A	N/A	
3.14.4.1.   3.14.4.2'.   3.14.4.2.   3.14.4.3.	System description and/or diagram and drawings:			Χ	N/A	N/A	
3.14.4.2'.   3.14.4.2.   3.14.4.3.	Mixing unit				N/A	N/A	
3.14.4.2. 3.14.4.3.	Number:			Χ	N/A	N/A	
3.14.4.3.	Make:			Χ	N/A	N/A	
	Type(s):			Χ	N/A	N/A	
	Location:			Χ	N/A	N/A	
3.14.4.4.	Adjustment possibilities:			Χ	N/A	N/A	
3.14.5.	Inlet manifold injection				N/A	N/A	
3.14.5.1.	Injection: single-point/multi-point			Χ	N/A	N/A	
	Injection: continuous/simultaneously timed/ sequentially timed			Х	N/A	N/A	
3.14.5.3.	Injection equipment				N/A	N/A	
3.14.5.3.1.	Type(s):			Χ	N/A	N/A	
3.14.5.3.2.	Adjustment possibilities:			Χ	N/A	N/A	
3.14.5.4.	Supply pump				N/A	N/A	
3.14.5.4.1.	Type(s):			Χ	N/A	N/A	
3.14.5.5.	Injector(s)				N/A	N/A	
3.14.5.5.1.	Type(s):			Χ	N/A	N/A	
3.14.6.	Direct injection				N/A	N/A	

Item Number	Item Description		Installation	Homologation	Parent engine/ engine type	Engine types within the engine family (if applicable)	
		Test	Inst	위		Type 1	
3.14.6.1.	Injection pump/pressure regulator			X	N/A	N/A	
3.14.6.1.1.	Type(s):		)	X	N/A	N/A	
3.14.6.1.2.	Injection timing (specify):		)	X	N/A	N/A	
3.14.6.2.	Injector(s)				N/A	N/A	
3.14.6.2.1.	Type(s):		)	Х	N/A	N/A	
3.14.6.2.2.	Opening pressure or characteristic diagram :		)	Х	N/A	N/A	
3.14.7.	Electronic Control Unit (ECU)				N/A	N/A	
3.14.7.1.	Type(s):		2	X	N/A	N/A	
3.14.7.2.	Adjustment possibilities:		2	X	N/A	N/A	
3.14.7.3.	Software calibration number(s):		2	X	N/A	N/A	
3.14.8.	Approvals of engines for several fuel compositions				N/A	N/A	
3.14.8.1.	Self-adaptive feature: Yes/No	X 2	X )	Χ	No	No	
3.14.8.2.	Calibration for a specific gas composition: NG-H/NG-L/NG-HL/ LNG/Fuel specific LNG	X	X 2	Х	N/A	N/A	
3.14.8.3.	Transformation for a specific gas composition: NG-HT/NG-LT/NG-HLT	X	X 2	X	N/A	N/A	
3.14.9.	Fuel temperature pressure regulator final stage				N/A	N/A	
3.14.9.1.	Minimum (deg. °C):	Х			N/A	N/A	
3.14.9.2.	Maximum (deg. °C):	Х			N/A	N/A	
3.15.	Ignition system						
3.15.1.	Ignition coil(s)						
3.15.1.1.	Type(s):		7	X	YD45BS, 43F	YD45BS, 43F	
3.15.1.2.	Number:			Х	1	1	

NO.21 Jintong Road, Zhiying Phase II Industrial Zone, Zhiying Town, Yongkang City, Jinhua City, Zhejiang Province, China

Information document: NT1E48F-ext.00

New approval

Item			uo ;	ation	Parent engine/	Engine types within the engine family (if applicable)	
Number	Item Description	Test	Installation	Homolog	engine type	Type 1	
3.15.2.	Spark plug(s)						
3.15.2.1.	Type(s):		)	X	L7RTC, L7T, L8RTF, BPMR7A	L7RTC, L7T, L8RTF, BPMR7A	
3.15.2.2.	Gap setting:		)	X	0.6±0.1mm	0.6±0.1mm	
3.15.3.	Magneto		)	X	N/A	N/A	
3.15.3.1.	Type(s):		)	X	N/A	N/A	
3.15.4.	Ignition timing control: Yes/No		)	X	Yes	Yes	
3.15.4.1.	Static advance with respect to top dead centre (crank angle degrees):		)	X	N/A	N/A	
3.15.4.2.	Advance curve or map:		)	Χ	Refer to drawing No. 006	Refer to drawing No. 006	
3.15.4.3.	Electronic control: Yes/No		)	Χ	No	No	

New approval Issue Date: 2019-12-06

## Attachment 1 Photographs of the engines









Issue Date: 2019-12-06

New approval

## Attachment 2 Drawings of the engines





Trade name/Trade mark/Manufacturer name

Engine model

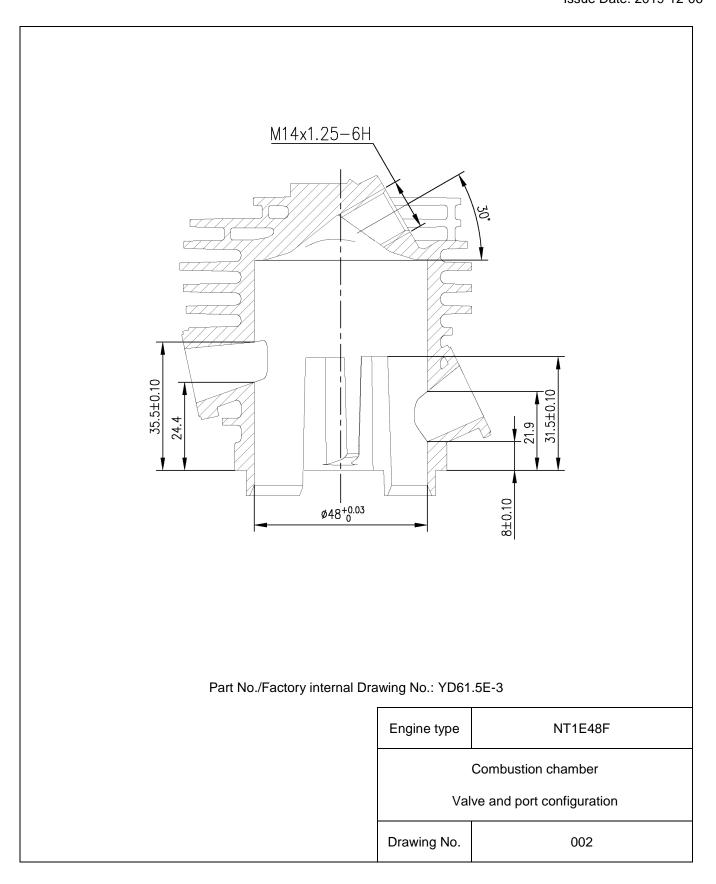
Engine identification number (engine production date inc.)

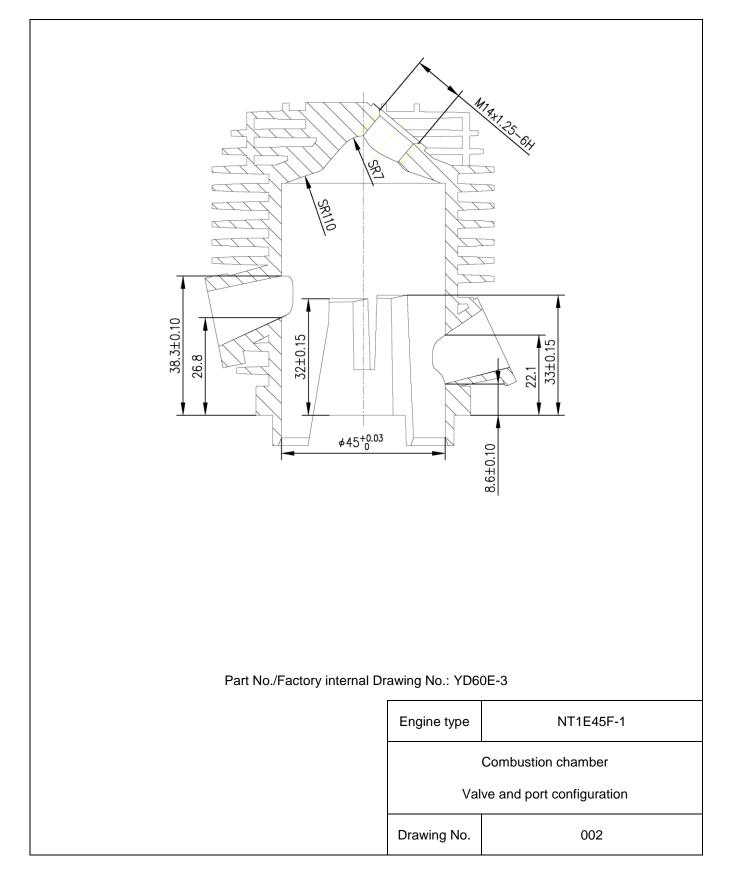
Approval No./Approval mark: e24\*2016/1628\*XXXXXXXXXXX\*00 or

e24 XXXX/P V-XXXX

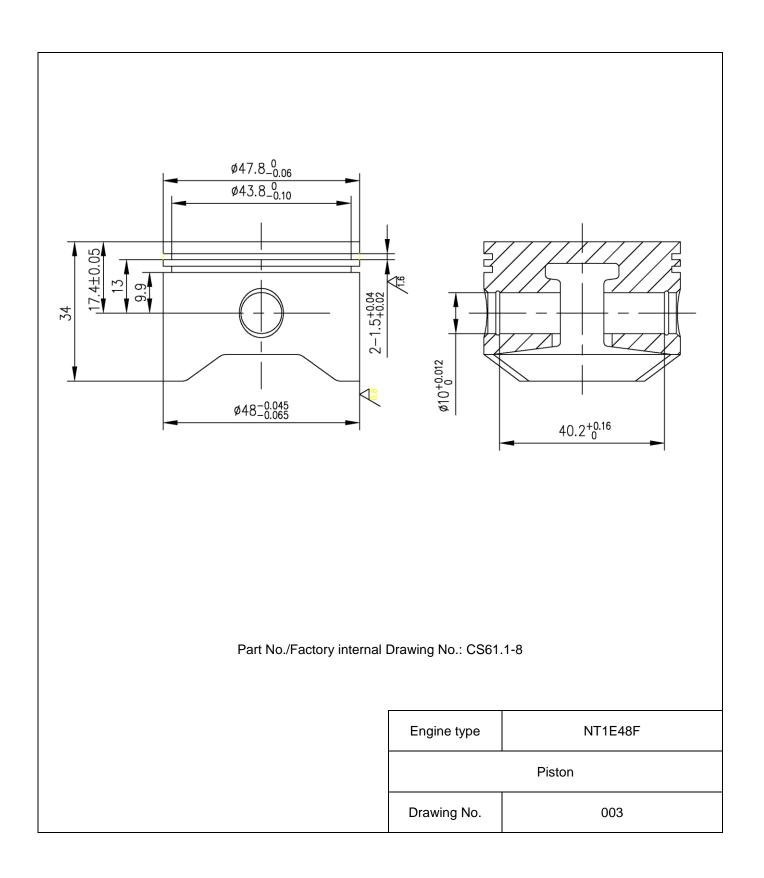
Remarks: this sample only shows the contents that need to be included on the engine marking, the actual layout may adjust according manufacturer's requirement.

Engine type	NT1E48F, NT1E45F-1				
Position of statutory marking					
Position of engine identification number.					
Drawing No.	001				

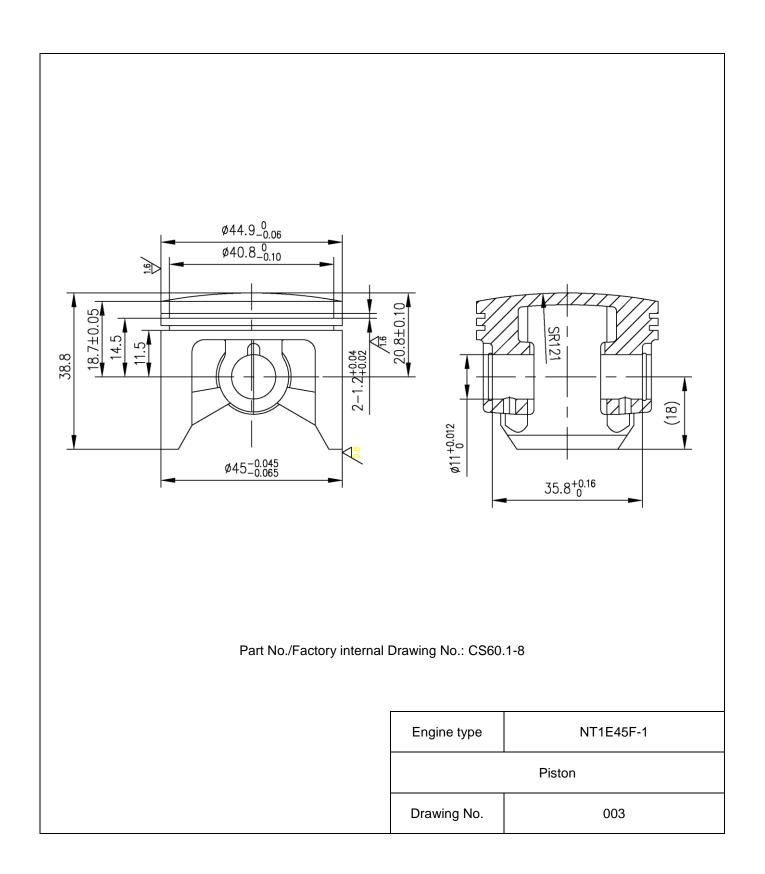


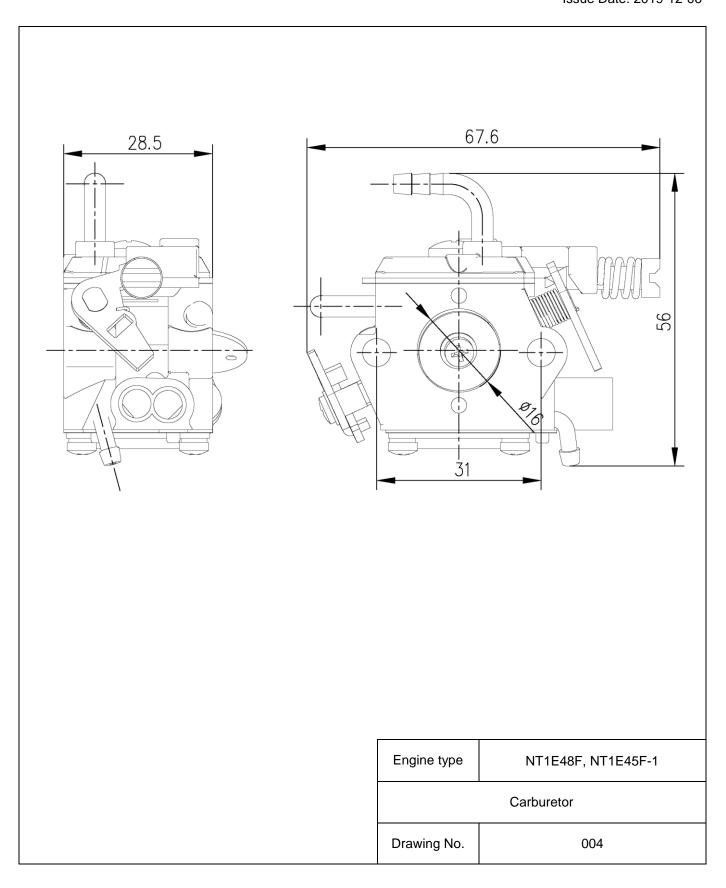


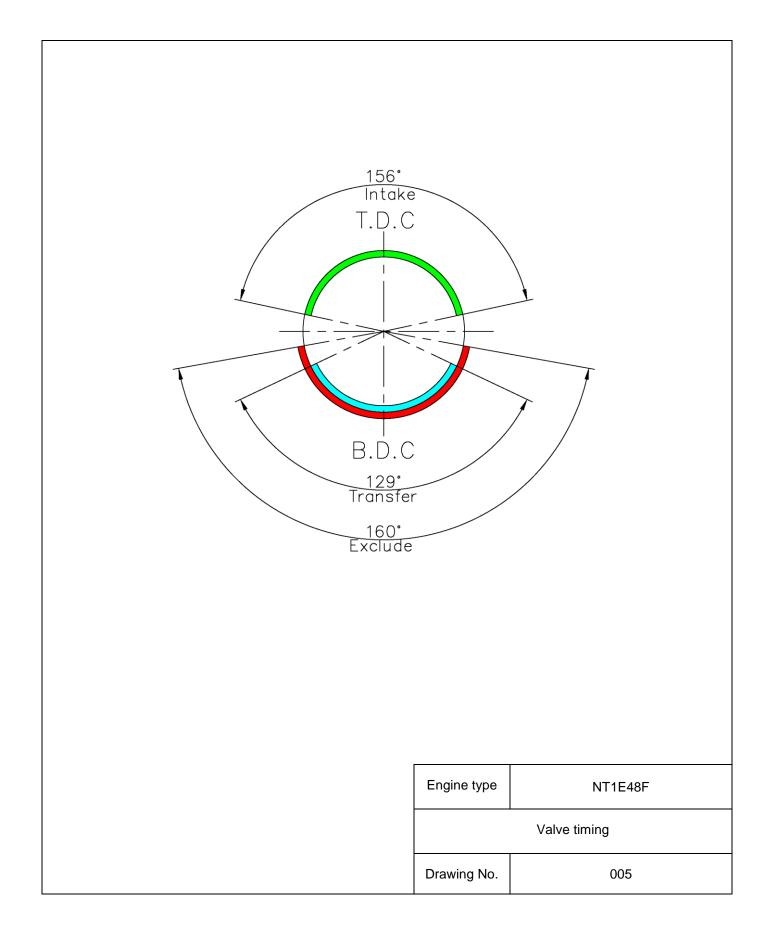
New approval



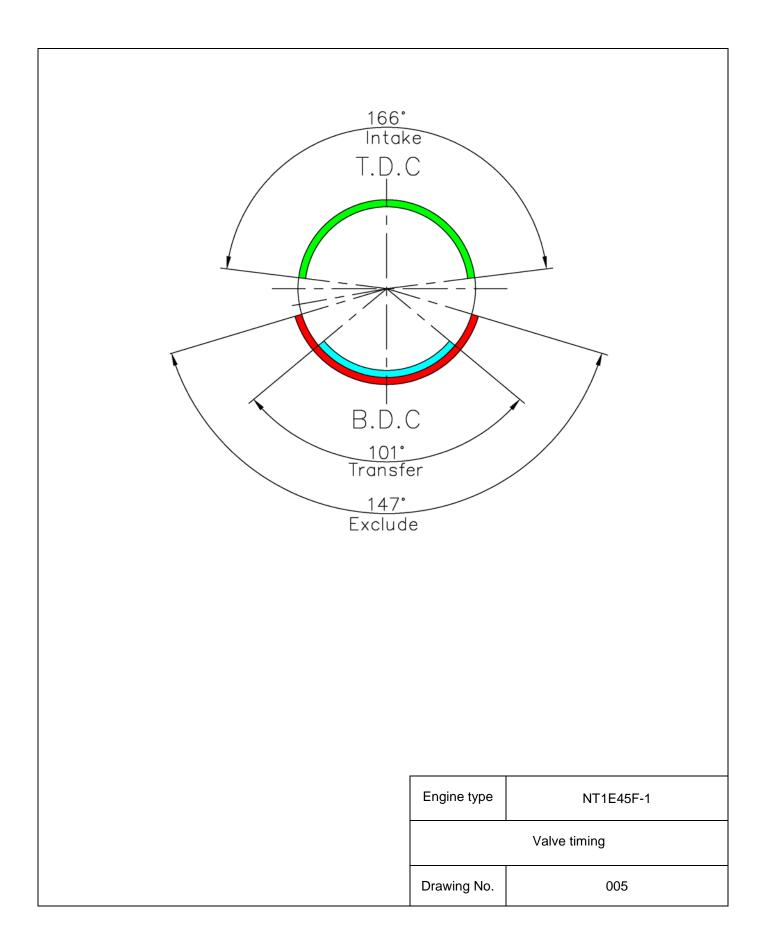
New approval

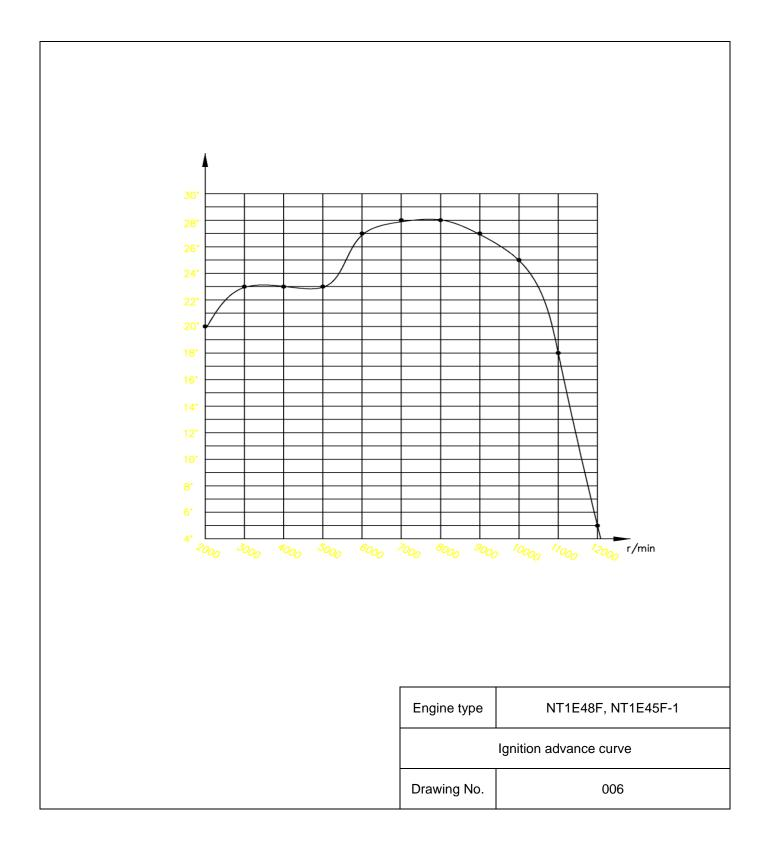




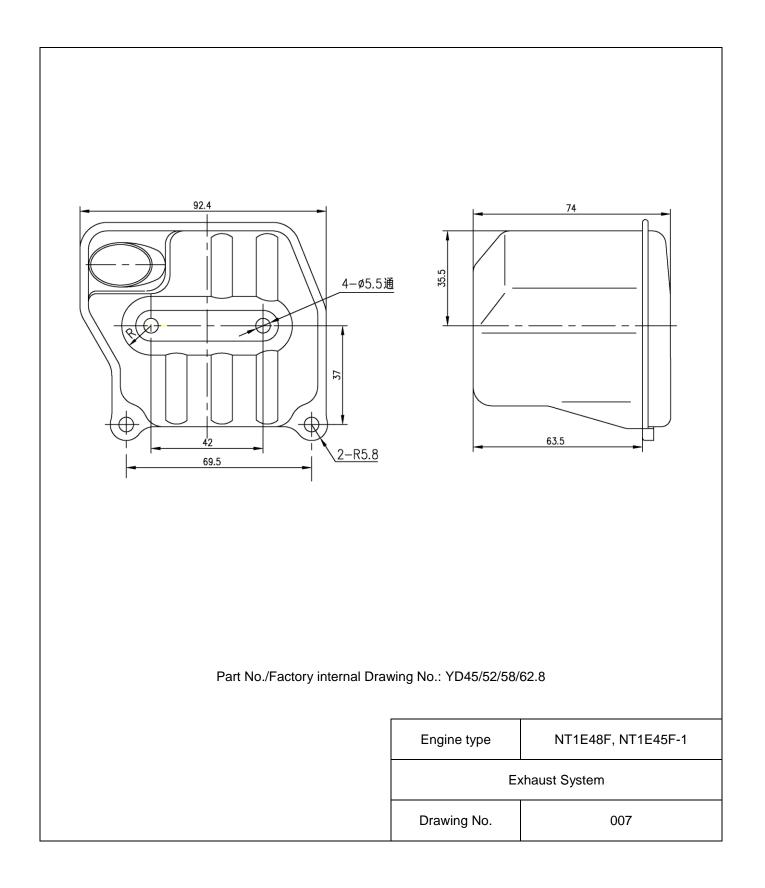


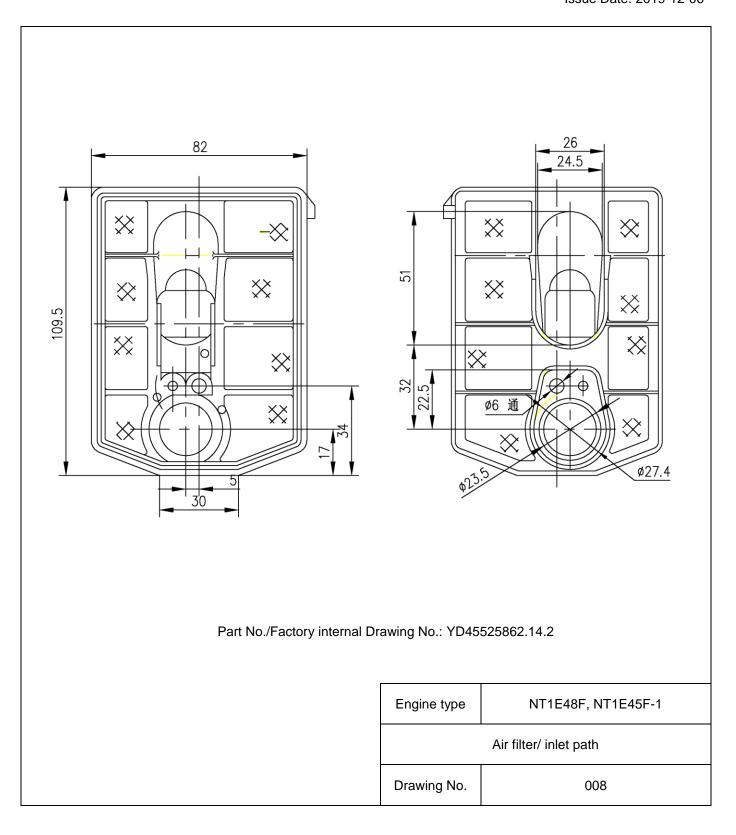
New approval





New approval

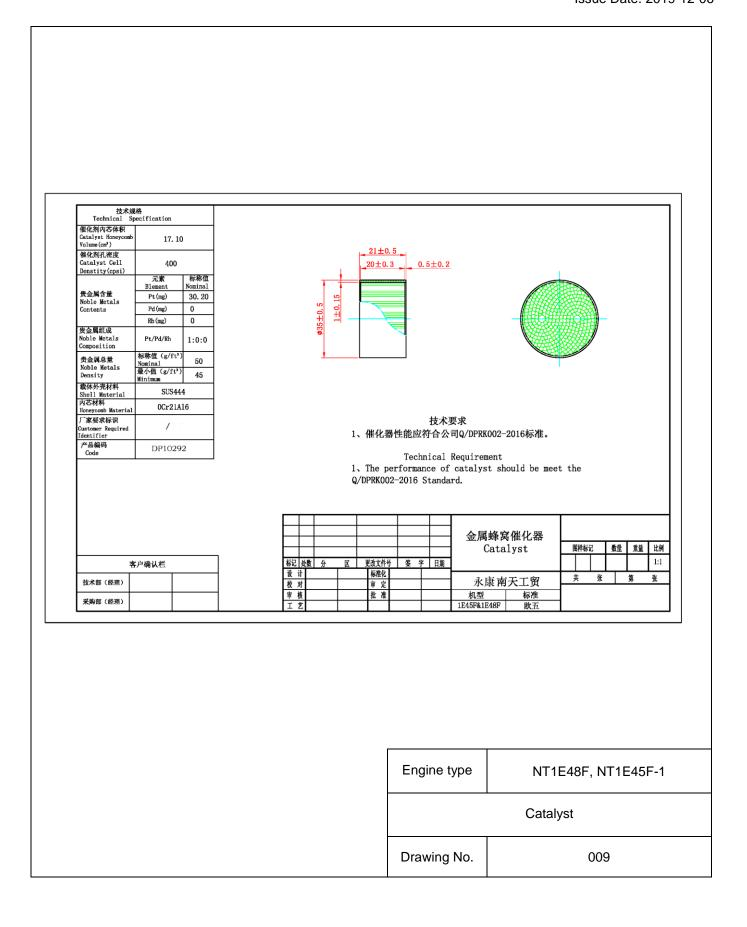




NO.21 Jintong Road, Zhiying Phase II Industrial Zone, Zhiying Town, Yongkang City, Jinhua City, Zhejiang Province, China

Information document: NT1E48F-ext.00

Issue Date: 2019-12-06



Issue Date: 2019-12-06

New approval

### Attachment 3 Manufacturer's declaration on compliance with Regulation (EU) 2016/1628

We, Yongkang Nantian Industry and Trade Co., Ltd., Hereby declares that the following engine type/engine family complies in all respects with the requirements of Regulation (EU) 2016/1628 of the European Parliament and of the Council, Commission Delegated Regulation (EU) 2017/654, Commission Delegated Regulation (EU) 2017/655 and Commission Implementing Regulation (EU) 2017/656 and does not use any defeat strategy. All emission control strategies comply, where applicable, with the requirements for Base Emission Control Strategy (BECS) and Auxiliary Emission Control Strategy (AECS) set-out in section 2 of Annex IV to Delegated Regulation (EU) 2017/654, and have been disclosed in accordance with that Annex and with Annex I to Implementing Regulation (EU) 2017/656.

1.1. Make (trade name(s) of manufacturer) : Nantian Industry & trade

1.2. Commercial name(s) (if applicable) : N/A

1.3. Company name and address of manufacturer : Yongkang Nantian Industry and Trade Co., Ltd.

NO.21 Jintong Road, Zhiying Phase II Industrial Zone, Zhiying Town, Yongkang City, Jinhua City,

Via Lago Maggiore, 24-36015 Schio(VI) ITALY

Zhejiang Province, China

1.4. Name and address of manufacturer's : VALEX S.p.A

authorised representative (if any)

1.6. <u>Engine type designation/engine family</u>: Parent engine: NT1E48F

designation/FT

Commercial names: N/A

Engine within family: NT1E45F-1

Commercial names: N/A

Place : Yongkang City

Date : 2019-12-06

Signature : Runsheng

N/A

Information document: NT1E48F-ext.00

New approval

Issue Date: 2019-12-06

Attachment 4 Manufacturer's statement on compliance with the exhaust emission limits when use fuels other than the reference fuels

N/A

Attachment 5 Overview of the emission control strategy for electronically controlled engines

N/A

Attachment 6 The functional operational characteristics of the NOx control measures and inducement system

N/A

Attachment 7 The functional operational characteristics of the particulate control measures

Issue Date: 2019-12-06

New approval

#### Attachment 8 Manufacturer's declaration, and supporting test reports or data, on deterioration factors

We, Yongkang Nantian Industry and Trade Co., Ltd., hereby declare that the EDP we chosen is most closely approximates the expected useful lives of the equipment into which the engines are expected to be installed. This conclusion is based on the surveys of the life spans of the equipment in which the subject engines are installed.

1.1. Make (trade name(s) of manufacturer) : Nantian Industry & trade

1.2. Commercial name(s) (if applicable) : N/A

1.3. Company name and address of manufacturer : Yongkang Nantian Industry and Trade Co., Ltd.

NO.21 Jintong Road, Zhiying Phase II Industrial Zone, Zhiying Town, Yongkang City, Jinhua City,

Via Lago Maggiore, 24-36015 Schio(VI) ITALY

Zhejiang Province, China

1.4. Name and address of manufacturer's : VALEX S.p.A

authorised representative (if any)

1.6. Engine type designation/engine family : Parent engine: NT1E48F

designation/FT Commercial names: N/A

Engine within family: NT1E45F-1

Commercial names: N/A

1.7. Category and sub-category of the engine : Category: NRSh

type/engine family Sub-category: NRSh-v-1b

1.8. EDP hours : 50h (Cat 1 (Consumer products))

The EDP is carried out on parent engine, please refer TÜV SÜD's test report for details.

Place : Yongkang C

Date : 2019-12-0

Signature : Runsheng

Issue Date: 2019-12-06

New approval

Attachment 9 Manufacturer's declaration, and supporting test reports or data, of the infrequent regeneration adjustment factors

N/A

Attachment 10 The physical connector required to receive the torque signal from the engine Electronic control Unit (ECU) during the in-service monitoring test

N/A

Issue Date: 2019-12-06

New approval

# Attachment 11 Manufacturer's declaration and supporting data on tampering prevention for emission control systems

We, Yongkang Nantian Industry and Trade Co., Ltd., Hereby declares that the emission control strategies of the following engine type/engine family fitted are designed in such a way as to prevent tampering to the extent possible, as referred to in Article 18(4) of Regulation (EU) 2016/1628 of the European Parliament and of the Council and Annex X of Commission Implementing Regulation (EU) 2017/656.

1.1. Make (trade name(s) of manufacturer) : Nantian Industry & trade

1.2. Commercial name(s) (if applicable) : N/A

1.3. Company name and address of : Yongkang Nantian Industry and Trade Co., Ltd.

manufacturer NO.21 Jintong Road, Zhiying Phase II Industrial

Zone, Zhiying Town, Yongkang City, Jinhua City,

Zhejiang Province, China

1.4. Name and address of manufacturer's : VALEX S.p.A

authorised representative (if any)

Via Lago Maggiore, 24-36015 Schio(VI) ITALY

1.6. Engine type designation/engine family : Parent engine: NT1E48F

designation/<del>FT</del> Commercial names: N/A

Engine within family: NT1E45F-1

Commercial names: N/A

Technical details :



Place : Yongkang City

Dete : 2019-1

Signature : Runsheng

Issue Date: 2019-12-06

New approval

## Attachment 12 List of scheduled for emission-related maintenance requirements

Proper maintenance is essential for safe, economical and trouble-free operation. It also helps reduce air pollution. In order to keep your gasoline engine in good working condition, it must be periodically serviced. The following maintenance schedule and routine inspection procedures must be carefully followed.

Items	Frequency	Every time	First month or 10 hrs of operation	Thereafter, every 3 months or 30hrs of operation	Every 6 months or 50 hrs of operation	Every year or 100 hrs of operation			
Engine all	Check-Refill	√							
Engine oil	Change		1	√					
	Check	√							
Air filter element	Clean			√					
	Change				<b>V</b>				
Spark plug	Clean-adjust				√ *				
Spark arrester	Clean				<b>V</b>				
Valve clearance**	Check- adjust			V					
Fuel hose	Check	Every 2 years (change if necessary)							
Cylinder head, Piston**	Remove carbon deposits	Every 50 hours							

<sup>\*</sup> These items should be replaced by new ones if necessary.

<sup>\*\*</sup> These items should be serviced by a mechanically proficient person or by our authorized servicing dealer.